# WONDERS UNIT 2 WEEK 1 supplements

## THE SECRET MESSAGE



#### CONTENTS & EXPLANATION

Ask and Answer Questions	Students answer questions about the text using the page numbers provided.			
Ask and Answer Questions	Students reread to infer answers to critical thinking questions.			
Asking Questions	Students ask questions as they read, categorizing their questions by who, what, where, when, why, and how.			
INTERACTIVE NOTEBOOK PAGE Ask and Answer Questions	Students lift the flaps and answer the text-dependent questions about the story.  *Students cut out and glue the page into their interactive notebook.			
Theme	Students read to determine the theme of the story. They support the theme with story details.			
Supporting the Theme	Students support the provided theme with 4 text details.			
INTERACTIVE NOTEBOOK PAGE Theme	Students lift the flaps to write about the theme and 3 story details that support this theme.  *Students cut out and glue the page into their interactive notebook.			

#### CONTENTS & EXPLANATION

Main Selection Text Questions	Students use evidence from the text to answer text- dependent comprehension questions about the story.		
Paired Selection Text Questions	Students use evidence from the text to answer text- dependent comprehension questions about the story.		
INTERACTIVE NOTEBOOK PAGE	Students write about the author's purpose.		
Author's Purpose	* Students cut out and glue this page into their interactive notebook.		
<b>Essential Question</b>	Students journal write to answer the essential question.		
Vocabulary: Word Wall Words	The 8 vocabulary words are available to be cut and hung for use on a Word Wall.		
Vocabulary: Definition and Sentence Writing	Students use the glossary at the back of the book to look up the meanings of the words. Then, students write the vocabulary words into sentences that show they understand the meaning of the word.		
INTERACTIVE NOTEBOOK PAGE Vocabulary	Students use the glossary at the back of the book to look up the meanings of the words.		
Definitions	* Students cut out and glue this page into their interactive notebook.		
Vocabulary: Context Clues	Students use context clues to complete sentences with the vocabulary words.		
Vocabulary: Synonyms	Students match each vocabulary word to its synonym.		
Vocabulary: Root Words	Students complete the table, writing the prefix and root of each given word.		

#### CONTENTS & EXPLANATION

Spelling Lists	Spelling lists are provided (3 to a page) to be used with the spelling pages.		
	IMPORTANT Like in the curriculum. the spelling lists and pages are differentiated by Approaching, On Level, and Beyond. Each list can be identified by the shape in the upper right corner:		
	Approaching		
	▲ On Level		
	Beyond		
Spelling Words Writing 3x Each	Students write their spelling words 3 times each.		
Prefix Sort	Students sort spelling words based on prefix.		
Spelling Triangles	Students write their spelling words, building with one letter at time, so that words that shaped as a triangle.		
INTERACTIVE NOTEBOOK PAGE Prefix Sort	Students lift the flaps and write the spelling words according to their prefix.		
	*Students cut out and glue the page into their interactive notebook.		
Answer Keys	Answers keys for all applicable sheets are at the end of the unit.		

#### **Ask and Answer Questions**

<u>Directions</u>: Look back in the story to find the answers to the questions.

QUESTION	ANSWER
Use details to describe the merchant's shop at the bazaar.  (page 91)  What are 3 things the merchant saw in the city of Gilgit?  (page 94-95)	
Why do you think the parrots fell to the ground, unmoving?  (page 97)	
Why do you think the merchant avoided the parrot after his return from India? (page 98)	

#### **Ask and Answer Questions**

<u>Directions</u>: Look back in the story and reread to find the answers to the questions.

#### QUESTION

#### **ANSWER**

#### Inferring.

How does the merchant feel about the parroir Give text details in your answer.

#### Extending the story:

Based on what you know, do you think the merchant will be happy for the parrot now that he's free, or upset to see him leave?

#### **Asking Questions**

<u>Directions</u>: As you read, as a juestions about the story. This will help focus your thinking. Record your que tions below!

WHO?

WHEN?

WHAT?

V/H)

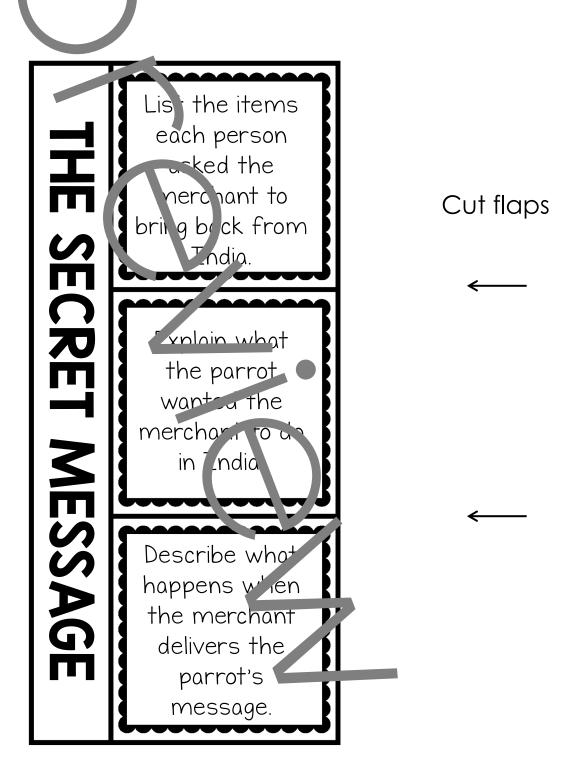
WHERE?

HOM.5

#### **Ask and Answer Questions**

<u>Directions</u>: Cut out and alugato your interactive notebook. Lift the flaps and answer the questions about the story.

Glue down this rectangular strip only



THE SECRET MESSAGE

#### **Theme**

<u>Directions</u>: As you read take notes about the important details and events in the story. These we ails should support the theme.

Detail

Detail

Detail

Detail

Theme

Freedom is the most important treasure of all.

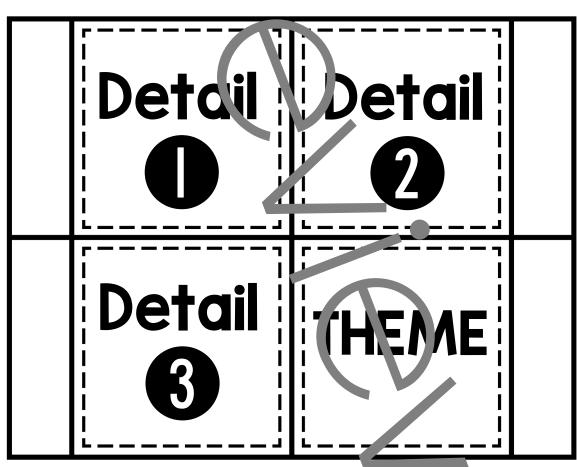
Name:

#### **Theme**

Glue down the rectangular strips <u>only</u>

Directions: Cut out and alurato your interactive notebook. Lift the flaps, and write three important details that show the theme of the story. Then, write the them.

Cut flaps



Glue down the rectangular strips <u>only</u>

Text Questions  Directions: Answer each question in complete sentences. You will need to look back in the stary to find your answer and to provide text evidence.	
	)
<ol> <li>Compare how the mercha it feels about the parrot's cage with how the parrot feels about his cage.</li> </ol>	<b>V</b>
2. Using details from the stor, explain v hy the merchant wants to keep the parrot in a golden cause.	
3. Readers make inferences as they read they use story clues to come a conclusion. Make an inference, to you think the parrot knew that friends in the forest would "die?"	
4. Explain why the parrot says he felt "more anve more ever!"	

THE FOX AND THE GOAT Name: **Text Questions** Directions: Answer each question in complete sentences. You will need to look back in the clary to find your answer and to provide text evidence. 1. What is Francis Fox's proble in the story? Describe how Francis Fox solves the problem. 3. Circle the word that best describes rancis Fox. Support your choice with details from the text. unkind clever greedy

4. What lesson did Goat learn in the story?

### attracted

dazling

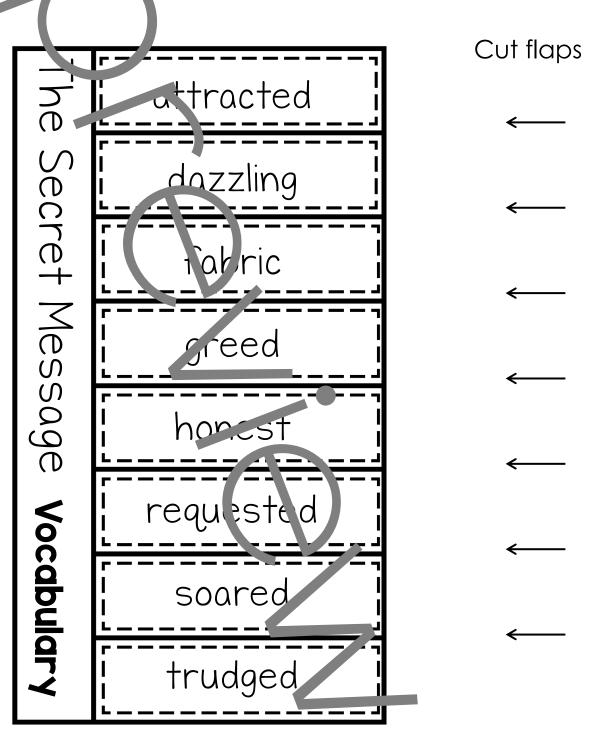
fabric

greed

#### Vocabulary

<u>Directions</u>: Cut out and alumnto your interactive notebook. Lift the flaps, then write the definition of each vocabulary word.

Glue down the rectangular strip <u>only</u>



THE SECRET MESSAGE

#### Vocabulary: Context Clues

<u>Directions</u>: Use context clus (clues within the sentence) to complete each sentence using the given vocabulary words.

attracted	dazzling	fabric	greed
honest	reques+	d soared	trudged

- 1. Our kittens are \_\_\_\_\_\_\_ to beams of light. They love to chase the light around the room!
- 2. Our parents tell us we must always be \_\_\_\_\_ with them.
- 3. We \_\_\_\_\_ up the movintainside, one slow step at a time.
- 4. Grandma's ruby ring is \_\_\_\_\_; it's truly one of a kind.
- 5. I have \_\_\_\_\_ one more day to finish my homework. Last night our power went out so I coulc'n'i con plete it.
- 6. Mom will help me sew a new pillo vcase. I just need to pick out the
- 7. Todd's paper airplane \_\_\_\_\_\_ much higher than Ella's.
- 8. The man's \_\_\_\_\_\_ became cless, when he was caught stealing money from a friend.

THE SECRET MESSAGE

#### Vocabulary: Synonyms

<u>Directions</u>: Synonyms are words that have similar meanings. Determine the synonym for each versabulary vord. Write the letter of the correct match.

#### **VOCABULARY WORD**

#### **SYNONYM**

attracted

a. truthful

dazzling

b. flew

fabric

c. bright; splendid

greed

d. plodded; hiked;trekked

honest

asked

requested -

charmed;
 interested

soared

\_\_\_

1. Soth

trudged

\_\_\_

h. selfish desire

#### Vocabulary: Root Words

<u>Directions</u>: Complete the totale, writing the prefix and root word of each word.

WORD	PREFIX	ROOT		
unblock				
rewash				
incorrect				
supersize				
illegal				
subway				
retie		<b>7</b>		
unchain				

THE SECRET MESSAGE

#### **Spelling List**

Unit 2, Week 1

unblock

unborn

unchained

unloaded

unlocked

recalled

relearned

reselling

rewashed

rewind

imperfect

indirectly

incorrectly

illegally

overacting

overheat

submarine

preseason

preplan

superpower

Unit 2, Week 1

unblock

unborn

unchained

ur loaded

unlocked

recolled

relearned

reselling

rev ashed

imperfect

indirect!

incorr ectly

illegally

overacting

overheat

submarine

preseason

preplan

superpower

Unit 2, Week 1

unblock

unborn

unchained

unloaded

unlocked

recalled

relearned

reselling

rewashed

rewind

imperfect

indirectly

incorrectly

illegally

overacting

overheat

submarine

preseason

preplan

superpower

THE SECRET MESSAGE

#### **Prefix Sort**

<u>Directions</u>: Write the words the bottom into the correct columns.

un-	re-	in-/m-	over-	pre-	il-
	•	)			
					sub-
					super-

unblock indunloaded ill relearned over rewind important important

indirectly
illegally
overheat
imperfect

unborn unlocked reselling preseason incorrectly overacting submarine preplan unchained recalled rewashed superpower

Name:

#### **Prefix Sort**

<u>Directions</u>: Cut out and alugato your interactive notebook. Lift the flaps and write your spelling we as according to their prefix.

Glue down this rectangular strip <u>only</u>

