

INV	ISIBL	E St	anl	ey

(OMMON (ORE ALIGNMENT

	2 nd Grade	3 rd Grade	4 th Grade
Chapter I	L.2.4E	L.3.4D	L4.4C
	RL 2.1	RL 3.1	RL 4.1
	RL 2.3	RL 3.3	RL 4.3
Chapter 2	L.2.4.E	L.3.4D	L4.4C
	RL 2.1	RL 3.1	RL 4.1
Chapter 3	L.2.4.A	L.3.4A	L4.4A
	L.2.4.E	L.3.4D	L4.4C
	RL 2.1	RL 3.1	RL 4.1
Chapter 4	L.2.4.E	L.3.4D	L4.4C
	RL 2.1	RL 3.1	RL 4.1
Chapter 5	L.2.4.E	L.3.4D	L4.4C
	RL 2.1	RL 3.1	RL 4.1
	RL 2.3	RL 3.3	RL 4.3
Chapter 6	L.2.4.E	L.3.4D	L4.4C
	RL 2.1	RL 3.1	RL 4.1
Chapter 7	L.2.4.A	L.3.4A	L4.4A
	L.2.4.E	L.3.4D	L4.4C
	RL 2.1	RL 3.1	RL 4.1
End of Book	RL 2.1 RL 2.3	RL 3.1 RL 3.3 RL 3.6	RL 4.1 RL 4.3


(ONTENTS


Thank you for your purchase! Your students will work on Common Core aligned reading responses after each chapter. Each response is outlined below, and vocabulary words for each chapter are highlighted,. Finally, students will make predictions, ask questions, and make connections throughout the story using the Reading Strategy Pages at the beginning of this packet. Happy reading!

Reading Strategy Pages	Making Predictions, Asking Questions, Making Connections	
Prologue	Text-dependent questions, predicting, visualizing	
Vocabulary Chapter 1	Recall, manners, visible, vanish, approximate	
Chapter 1	Text-dependent questions, inferring, supporting conclusions	
Vocabulary Chapter 2	Ventriloquist, invisible, unsettled, peculiar, textile, talented	
Chapter 2	Inferring, text-dependent questions, problem & solution	
Vocabulary Chapter 3	Stare, gossip, reporter, temptation, deceitful	
Chapter 3	Text-dependent questions, inferring, making judgments	
Vocabulary Chapter 4	Genie, fellow, grove, necktie, faint	
Chapter 4	Writing a chapter summary	
Vocabulary Chapter 5	Wit, admire, jealous, lad, daring, rapidly, audience	
Chapter 5	Text-dependent questions, supporting details	
Vocabulary Chapter 6	Dreadful, robber, barrel, stout, trousers, suspicious	
Chapter 6	Drawing a picture summary	
Vocabulary Chapter 7	Silent, pleasant, tremble, skillet, fetched, orchestra, false	
Chapter 7	Cause and effect cut & paste	
End of Book	Working as a Team	

©2017 Amanda Garcia www.teacherspayteachers.com/Store/Amanda-Garcia

I






Name:

Making Predictions

Good readers make predictions as mey read! Readers make predictions by using what they know about the story to make a cress about what might happen next. Sometimes our background knowledge helps us to make predictions as well! At the end of each chapter, write your predictions in this chart!

Chapter	Prediction (1 ibink will happen because)
Ch. I	
Ch. 2	
Ch. 3	
Ch. 4	
Ch. 5	
Ch. 6	
Ch. 7	
©2017 Amanda Garcia www.tea	icherspayteachers.com/Store/Amanda-Garcia




Name:

Asking Questions

Good readers ask questions as they read! These questions help focus us while we read, so that we are reading to find answers or to make inferences. Write down any questions you have while reading each chapter. Loter, write down any answers you find!

Chapter	QUESION	Answer
Ch. I		
Ch. 2		
Ch. 3		
Ch. 4		
Ch. 5		
Ch. 6		
Ch. 7		
©2017 Amanda Garcia www.tec	icherspayteachers.com/Store/Amanda-Garcia	




Name:


Making Connections

Good readers make connections as mey read! Making connections helps us understand the story better because we can relate to the character and sometimes even feel the way the character feels. Write down any connections you have as you read! Be sure to note whether they are text-to-self (t-s), text-to- ext (t-t), or text to world (t-w).

Chapter	Connection	t-s / t-t / t-w
Ch. I		
Ch. 2		
Ch. 3		
Ch. 4		
Ch. 5		
Ch. 6		
Ch. 7		
©2017 Amanda Garcia www.tea	cherspayteachers.com/Store/Amanda-Garcia	

INVISIBLE Stanley	
Name:	PROLOGUE
Directions: Answer each quernon in complete sentences. text to support your thinking.	. Look back in the
1. According to the story, why can't Stanley sleep?	
2. How does Arthur help S anley?	
3. <u>Make a prediction on your Preaktion Chart</u> : Why mig strange?	ht Stanley feel
4. Good readers visualize, or make protoces in their head Below, draw one of your visual zations from the prolog	
©2017 Amanda Garcia www.teacherspayteachers.com/Store/Amanda-Garcia	J





Name:



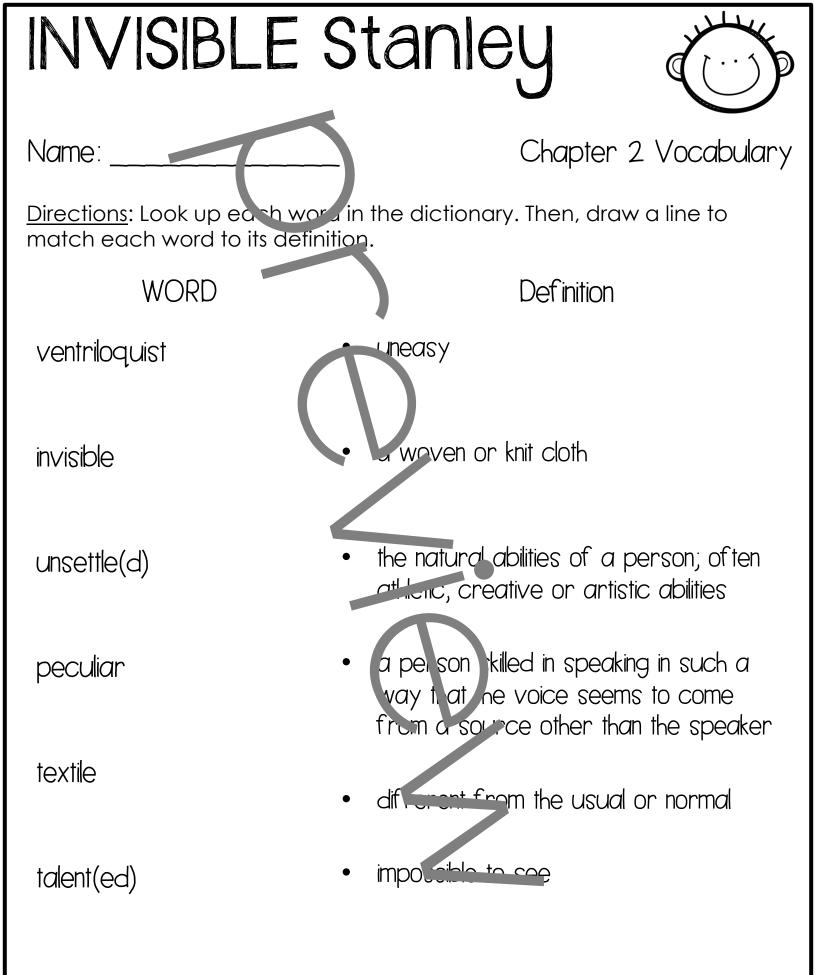
<u>Directions</u>: Answer each quertion in complete sentences. Look back in the text to support your thinking.

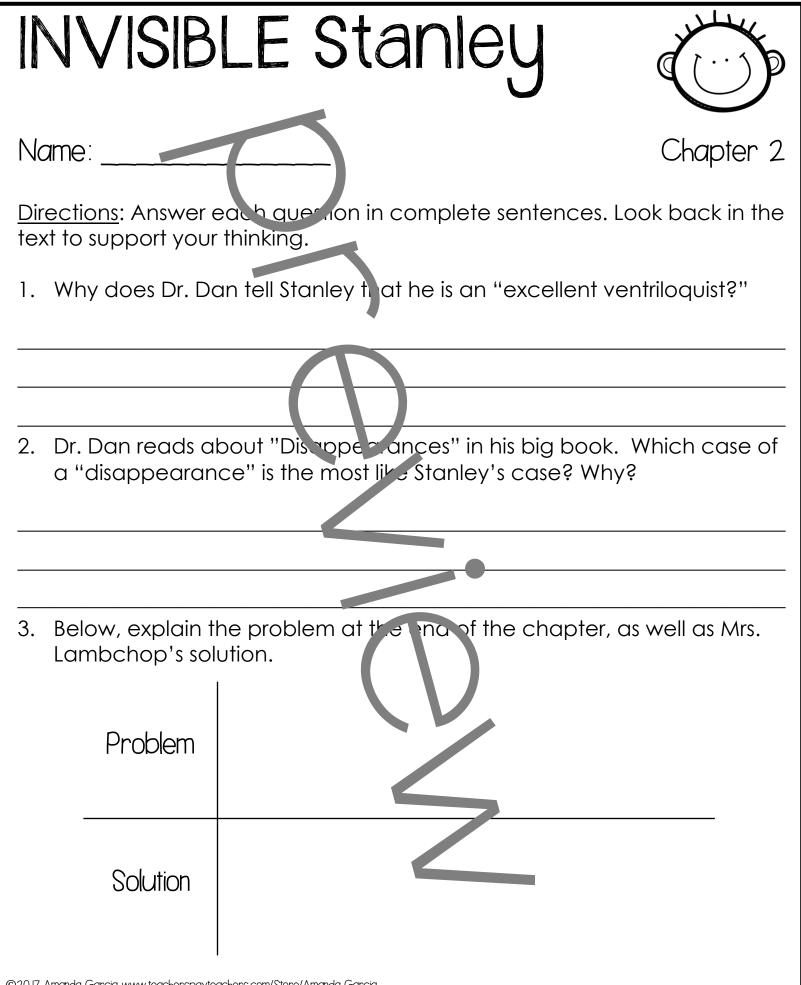
- 1. Why do the Lambchops decide to wake the boys?
- 2. Why do you think Mr. Lambahop was smiling when he looked under the bed?
- 3. What do YOU think would us more surprising: waking up to find your child is *flat*, or waking up to find your child is *invisible*? Explain your thinking.


4. After reading the prologue and chapter 1, the reader could draw the following conclusion:

Arthur is noipful

Support this conclusion with at least one Jetail from the text.





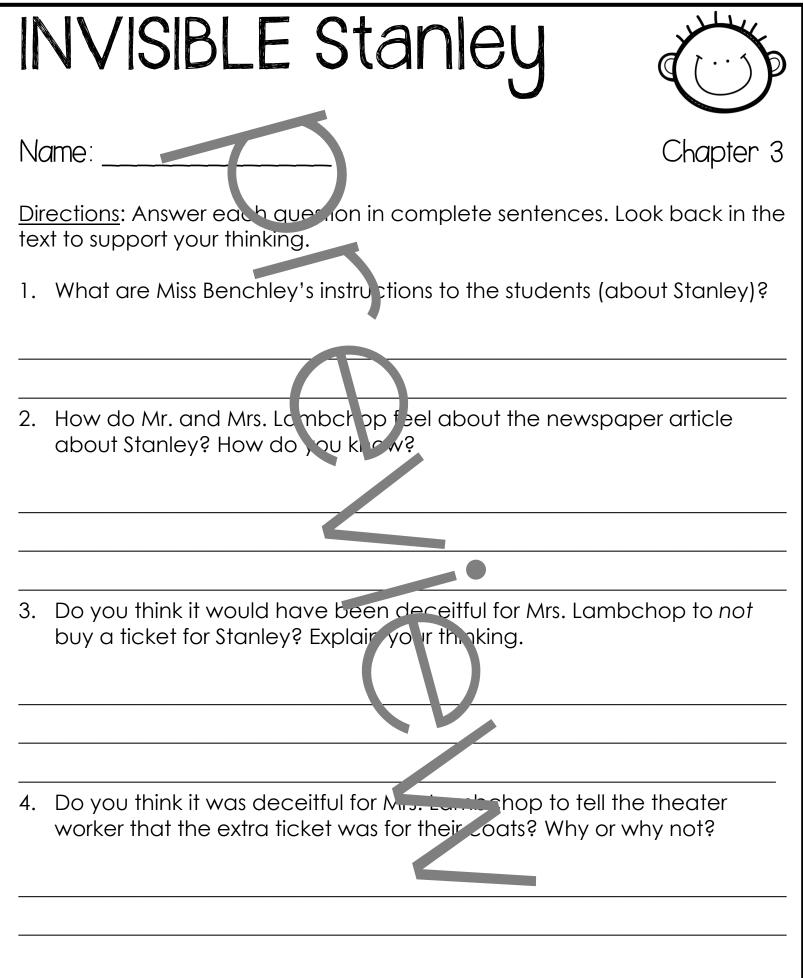


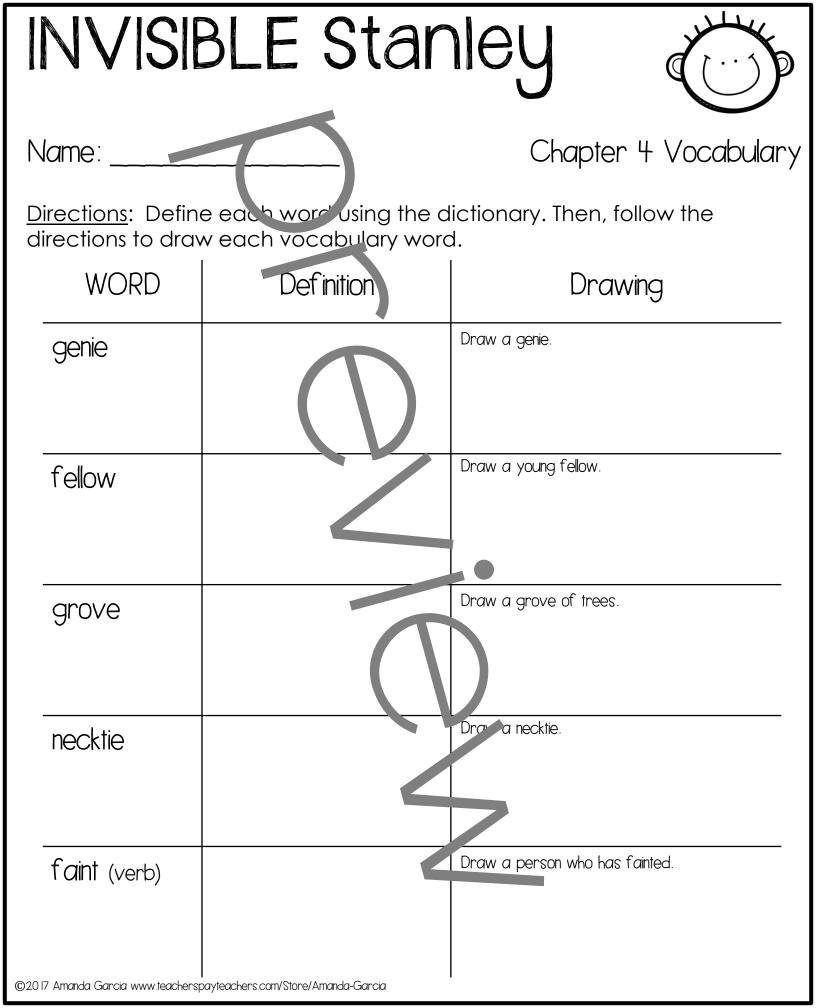
Name:


Chapter 3 Vocabulary

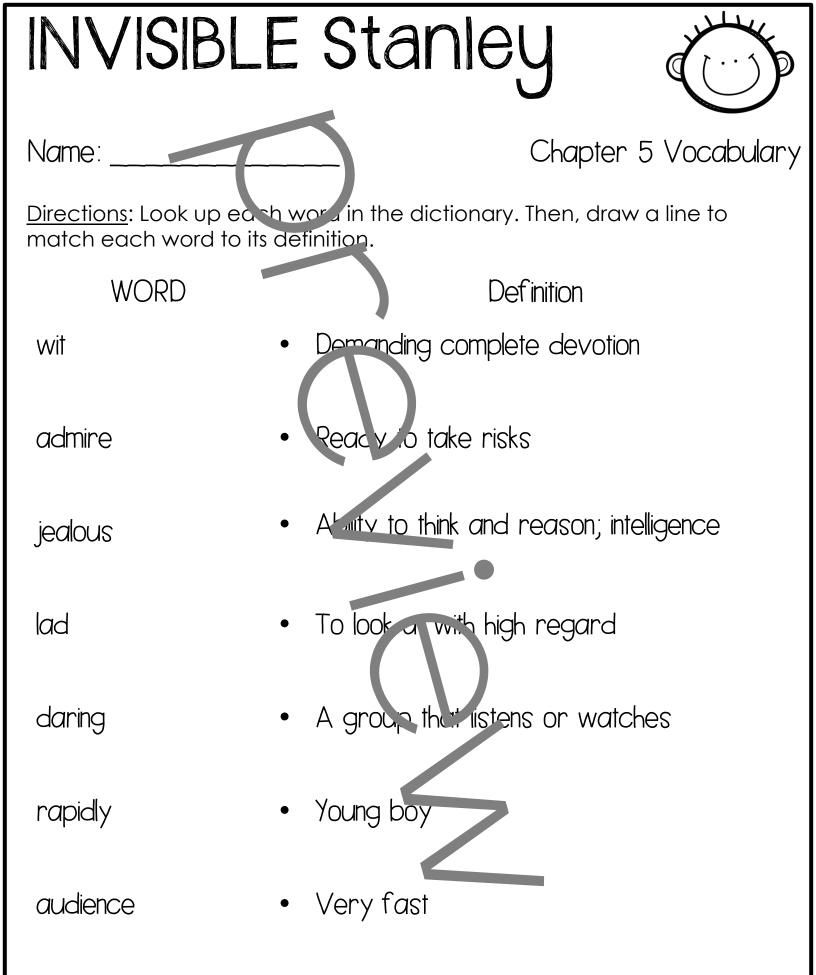
<u>Directions</u>: Define each vocabulary word using the dictionary. Then, locate the word in chapter 3. Write down the sentence from Flat Stanley. Underline the vocabular, word in the sentence.

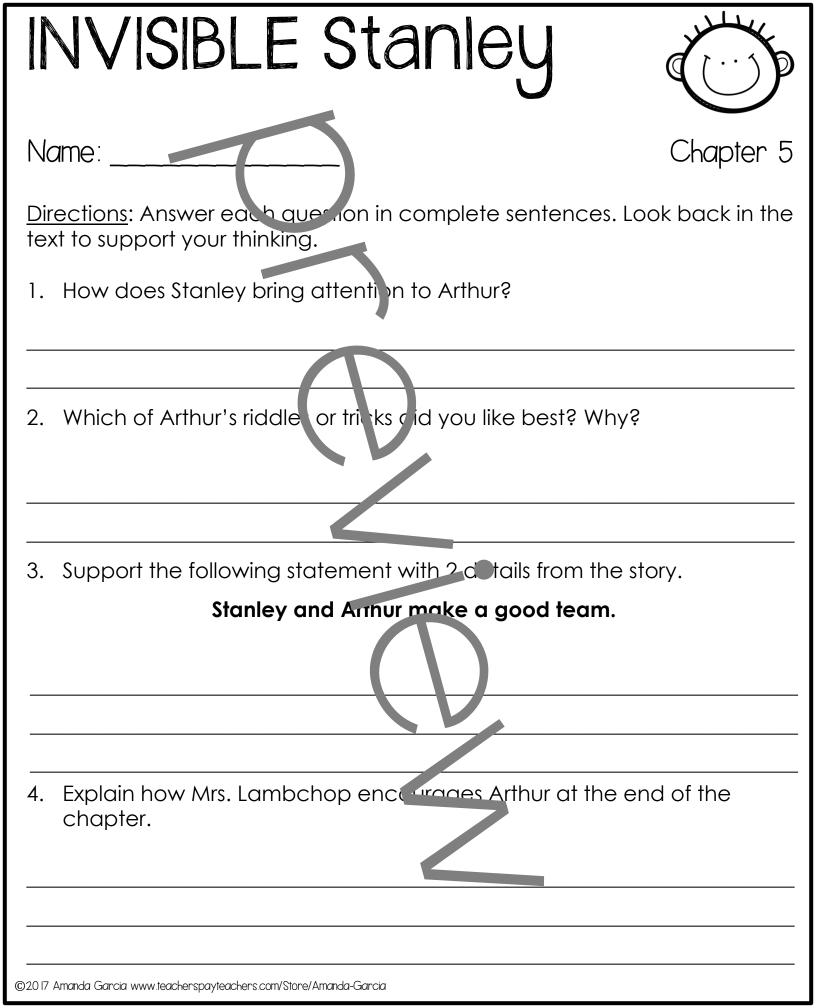
WORD	Sentence in the Story	Definition
stare		
gossip (verb)		
reporter		
temptation		
deceitful		
©2017 Amanda Garcia www.teacher	spayteachers.com/Store/Amanda-Garcia	


















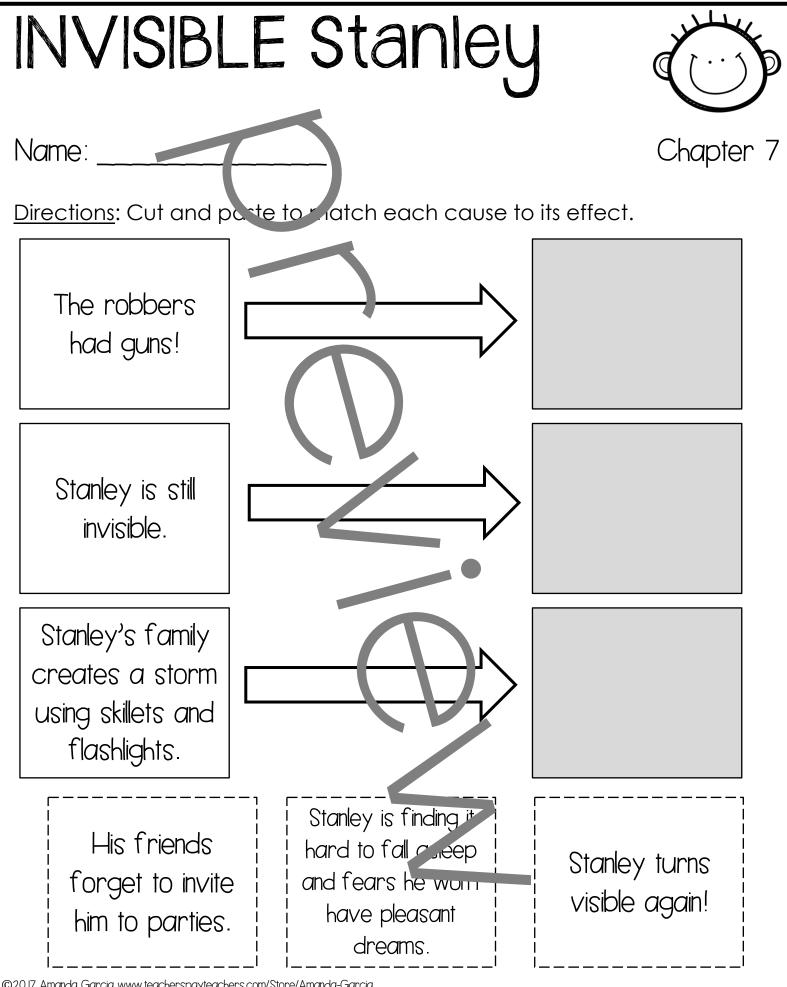


Name:

Chapter 7 Vocabulary

<u>Directions</u>: Define each vocabulary word using the dictionary. Then, locate the word in chapter 7. Write down the sentence from Flat Stanley. Underline the vocabular, word in the sentence.


WORD	Sentence in the Story	Definition
silent		
pleasant		
tremble		
skillet		
fetch(ed)		
orchestra		
false		
)2017 Amanda Garcia www.teacherspayteachers.com/Store/Amanda-Garcia		






Name:

Directions: Stanley and his brother work together throughout the story! Below, describe one way Stanley and Arthur work as a team. Then, choose someone in your life and give an example of how you work together!





Name:

Directions: Answer each quertion in complete sentences. Look back in the text to support your thinking.

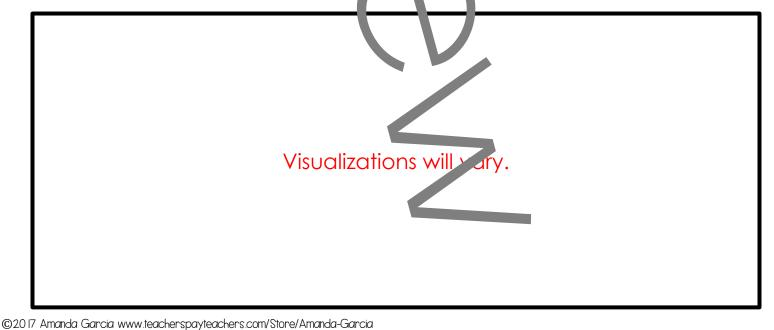
1. According to the story, why can't Stanley sleep?

He can't sleep because of the pain and because he's hungry.


2. How does Arthur help S anley

Arthur tells Stanely there are raisins on the shelf.

- 3. <u>Make a prediction on your Preaction Chart</u>: Why might Stanley feel strange? <u>Predictions will vary</u>.
- 4. Good readers visualize, or make process in their head, when they read. Below, draw one of your visual zations from the prologue.



INVISIBLE Stanley			
Name: Chapter I Vocabulary <u>Directions</u> : Define each vocabulary word using the dictionary. Then, write a sentence using the word OR draw a picture of the vocabulary word.			
WORD	Definition	Sentence OR Drawing	
recall	To bring to mind remember	Sentences and drawings will vary.	
manners	Social conduct or behavior	Sentences and drawings will vary.	
visible	Capable of peing seen	Sentences and drawings will vary.	
vanish	To pass from sight or existence	Sentences and drawings will vary.	
©2017 Amanda Garcia www.teacherspo	Nearly correct on exact	Sentences and drawings will vary.	



Name:

Chapter I

<u>Directions</u>: Answer each quertion in complete sentences. Look back in the text to support your thinking.

1. Why do the Lambchops decide to wake the boys?

It is time for breakfast.

2. Why do you think Mr. Lambchop was smiling when he looked under the bed?

Answers will vary. Most likely answer: Mr. Lambchop thinks he will find

Stanley hiding under the bed.

3. What do YOU think would us more surprising: waking up to find your child is *flat*, or waking up to find your child is *invisible*? Explain your thinking.

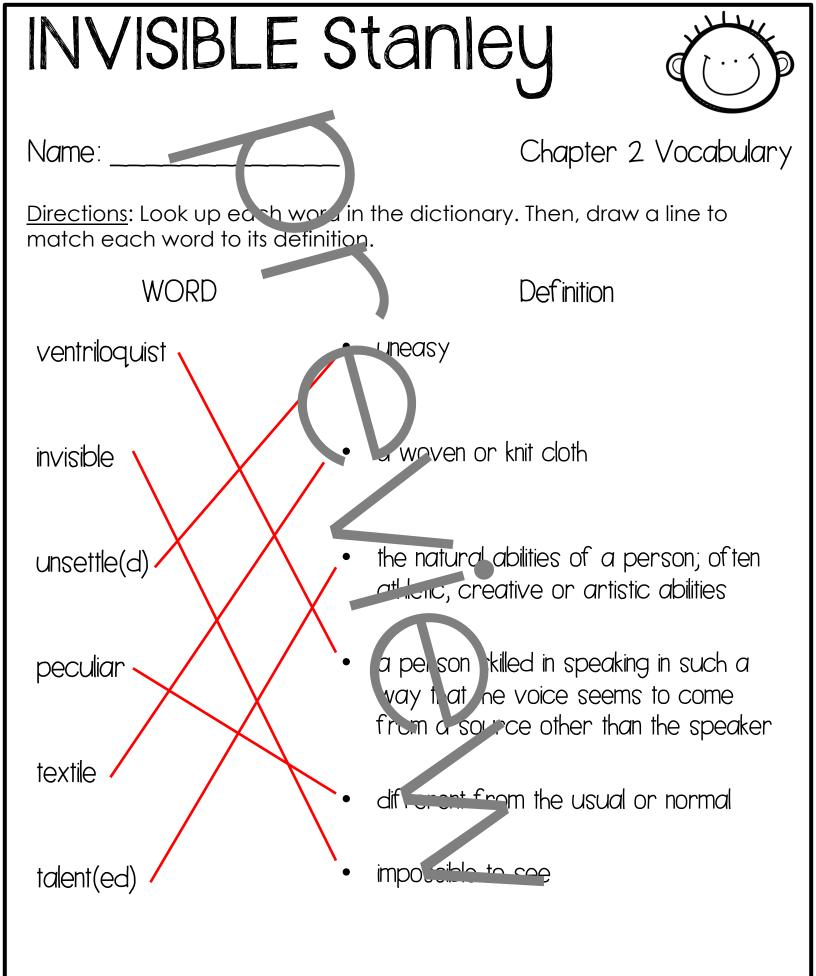
Answers will vary.


4. After reading the prologue and shapter 1, the reader could draw the following conclusion:

Arthur is h ...pful.

Support this conclusion with at least one detail from the text.

Possible answers: Arthur is helpful when the <u>balls Stan</u>ley that there are raisins on the shelf (in the Prologue.) He is helpful when he tells Stanley to hold a red balloon so they will always know where he is.





Name:

Chapter 2

<u>Directions</u>: Answer each quertion in complete sentences. Look back in the text to support your thinking.

1. Why does Dr. Dan tell Stanley that he is an "excellent ventriloquist?"

Dr. Dan thinks Stanley is hiding and is making it sound like the balloon is talking.

2. Dr. Dan reads about "E sappearchces" in his big book. Which case of a "disappearance" is the most like Stanley's case? Why?

The case of the Gonzales twins is the most like Stanley's case because it they became invisible after econg fruit (and Stanley ate an apple), and lightning was observed (just like in Stanley's case.)

3. Below, explain the problem at the one of the chapter, as well as Mrs. Lambchop's solution.

ProblemThe whole family nisces Stanley's face.ProblemMrs. Lambchop gets a white balloon and
paints a face than ioois like Stanley on it.