JAKE DRAKE

novel study



CONTENTS

Listed below are the responses included in this unit. There are reading responses for every chapter. The reading strategy pages can be used throughout the book.

PAGE	
4	A Note to the Teacher
5	Common Core Alignment
6	Novel Packet Cover Page
7	My Predictions (Strategy Chart)
8	My Questions (Strategy Chart)
9	My Connections (Strategy Chart)
10	Chapter I
	Chapter 2
12	Chapter 3
13	Chapter 4
4	Chapter 5
15	Chapter 6
16	Chapter 7

CONTENTS

Listed below are the responses included in this unit. There are reading responses for every chapter. The reading strategy pages can be used throughout the book.

PAGE	
<u> </u>	Chapter 8
8	Chapter 9
19	Chapter 10
20	Book Recommendation
21	Interactive Page: Character Study
22	Interactive Page: Chapter Summary
23	Interactive Page: Author's Message
24–36	Answer Keys
37	Credits and Terms of Use

A Note to the Teacher

Thank you for your purchase of this Jake Drake: Bully Buster unit! I believe it will guide your students through each chapter clearly, and that they will be challenged to deepen their thinking as they read.

Inside, you will find:

- Strategy pages to be used throughout the story for Making Predictions, Asking Questions, and Making Connections
- A reading response page for each chapter that varies in question style and targeted reading skills
- A Novel Packet Cover Page
- Bonus Interactive pages to be used at any time during the novel study; students can write a Chapter Summary, determine the Author's Message, and complete Character Studies about two important characters
- A complete Common Core alignment guide for each chapter

These pages can be easily adapted for use in your Reader's Workshop, completed independently, in small groups, and in literature circles.


Please feel free to reach out to me with any questions or comments!

garciaresources@icloud.com

Many Questions or comments!

COMMON CORE

	2 ND GRADE	3 RD GRADE	4 TH GRADE
Chapter I	R.L. 2.1	R.L. 3.1	R.L. 4.1
Chapter 2	R.L. 2.1 R.L. 2.3	R.L. 3.1	R.L. 4.1
Chapter 3	R.L. 2.2	R.L. 3.2	R.L. 4.2
Chapter 4	R.L. 2.1 R.L. 2.3 R.L. 2.6	R.L. 3.1 R.L. 3.3 R.L. 3.6	R.L. 4.1 R.L. 4.3 R.L. 4.6
Chapter 5	R.L. 2.1 R.L. 2.3	R.L. 3.1 R.L. 3.3	R.L. 4.1 R.L. 4.3
Chapter 6	R.L. 2.1 R.L. 2.3	R.L. 3.1 R.L. 3.3	R.L. 4.1 R.L. 4.3
Chapter 7	R.L. 2.2	R.L. 3.2 R.L. 3.6	R.L. 4.2
Chapter 8	R.L. 2.1 R.L. 2.3	R.L. 3.1 R.L. 3.3	R.L. 4.1 R.L. 4.3
Chapter 9	R.L. 2.2	R.L. 3.2	R.L. 4.2
Chapter 10	R.L. 2.1 R.L. 2.3	R.L. 3.1 R.L. 3.3	R.L. 4.1 R.L. 4.3



PREDICTING

Name:	
about what	dict b, using what they know about the story to make a guess may happen next. If ten, our background knowledge helps us swell! As you read write your predictions in this chart.
PAGE	MY PREDICTIONS
	(I think will happen because)

QUESTIONING

Name:			
Write down	Asking questions focu és reader, so that we are reading to find answers. Write down any questions you have while reading each chapter. Later, write down any answers you find!		
PAGE	MY QUESTIONS	ANSWERS	
		•	

CONNECTING

Name:		
to the charc you read. No World (T-W).		I. Make connections as xt-to-Text (T-T), or Text-to-
PAGE	MY CONNECTIONS	T-S, T-T, T-W

No	ame:		Chapter I	
		r e ich questich in complete vide, ce for your thinking.	sentences. Look back in the	
1.	. Complete the following chart describing each bully Jake Drake has encountered.			
	Age/Grade	Bully's Name	Bully's Actions	
2.	Give 4 reasons	Jake Drake shares that exp	ain why he is a Bully-Magnet.	
3.	What happens Jake Drake, Bu		ade that leads him to become	
			10	

Name:	Chapter 2
<u>Directions</u> : Answer e ich questich in complete sentences. L story to provide evide, ce for your thinking.	ook back in the
1. At the end of the chapter, Jake Drake writes, "Link Baxt inside my head – and it only took him twenty minutes." of how Link Baxter "got inside" Jake's head.	•
2. Jake has two rules about bullies. Whe them below. (You look back in chapter 1 for part of the answer.)	ou may need to
3. Good readers visualize as they read. This is like making a mind that matches what's happening in the text. Draw so far, just as you visualized it!	

Name:	Chapter 3
·	

<u>Directions</u>: Answer each question in complete sentences. Look back in the story to provide evidence for your thinking.


1. Complete a short summary of the events in chapter 3. Use the words in the word bank as help

		BANK	
bus Fo	ike bully	name	Little League
First,			
Next,			
Then,			
After that	t,		
Finally,			

Name:	Chapter 4
	•

<u>Directions</u>: Answer e ich questich in complete sentences. Look back in the story to provide evide, ce for your thinking.

1. Pretend YOU are Jake Drake and you are writing in your personal journal about what happeneden y u got home from school. Write about what you did, how you felt, and why you think you treated Abby poorly.



Name:	Chapter 5
<u>Directions</u> : Answer e 1ch que story to provide evide. ce fo	estich in complete sentences. Look back in the r your thinking.
1. Make an inference. Why Abby Said?	do you think the author titled chapter 5, What
2. At school, what do Jake	and Abby have in common?
3. At the end of the chapte Baxter?	er, what is Jake's plan for how to deal with Link
4. Circle the word that best one detail from the story	describes Abby. St pport your word choice with
clever	kindhearied forgiving

Name:	Chapter 6
<u>Directions</u> : Answer each question in story to provide evidence for your the	n complete sentences. Look back in the hinking.
1. Support the following main idea	of chapter 6:
Jake Drake tried to	void getting mad at Link.
Support this statement with 3 details	from the story.
	class after the bathroom incident, he mig." Make an inference. What do you about?
3. Circle the word that best describe with one detail from the story.	oes Mrs Prattle. Support your word choice
unfair	c <u>afused</u> fair

Name: _		Chapter 7		
	_	ch questich in complete sentences. Look back in the ce for your thinking.		
1. Complete a short summary of what happens in Mrs. Karp's office.				
Fir	st,			
Nex	ĸt,			
The	en,			
Aft	er that,			
Fin	ally,			
2. Why c	do you think Lii	nk Baxter is a bully?		

3. Make a prediction on your Prediction Chart. what do you predict will

chapter 8 is called Dangerous Duo?

happen between Jake and Link in the next chapter? Why do you think

Name:	Chapter 8		
<u>Directions</u> : Answer e 1ch questich in complete sentences. Loo story to provide evide, ce for your thinking.	k back in the		
. What does Mrs. Brattle say when Jake asks to be paired up with someone else?			
a) Everyone else is alread / paired up.			
b) I put you two together so you could learn to be	friends.		
c) Just let me knoy, if hing, aren't going well.			
2. Circle the word that bes describes Link Baxter. Support yo with one detail from the slory.	ur word choice		
mean selfish misunderstoo	od		
3. Explain Jake's comparison of Link Bax er to a monster unde	er his bed.		
4. What made Jake snap?			
a) Jake had to find all the pictures.			
b) Link said he doesn't do "dumb stuff like reports."			
c) Link told Jake he had better finish the project tor	night.		

Name:

Chapter 9

<u>Directions</u>: Answer e ich questich in complete sentences. Look back in the story to provide evide, ce for your thinking.

1. Draw a picture summary to show what happened in this chapter. Use sentences, labels, or we a publies to help explain your summary.

3

4

Name:	Chapter 10
<u>Directions</u> : Answer e ich questich in complete sentend story to provide evide, ce for your thinking.	ces. Look back in the
1. How does Jake Drake's understanding of Link Baxte the story? Think about 'Like's virit to Link's house, Lin own house, and the day of the report.	_
2. The reader could draw the following conclusion:	
Link and Joke make a good tean	n.
Support this conclusion with 2 details from the ory.	
3. What does Jake know about bullies that makes the anymore?	em not bullies

Name: ______Book Recommendation

AUTHOR:

GENRE:

RATE THIS BOOK!

(COLOR THE STARS)

I (would not) recommend this book to a friend.


MY REASONS:

Name:	

Character Study

<u>Directions</u>: Cut out and glue into your interactive notebook. Think about 2 important characters in the story. Draw each character on the outside of the flaps. *Inside the flaps*, write one adjective to describe each character. Then give text evidence to support this adjective. (Ex: *Jake is frustrated. He is frustrated when ...*)

Glue down the rectangular strip only

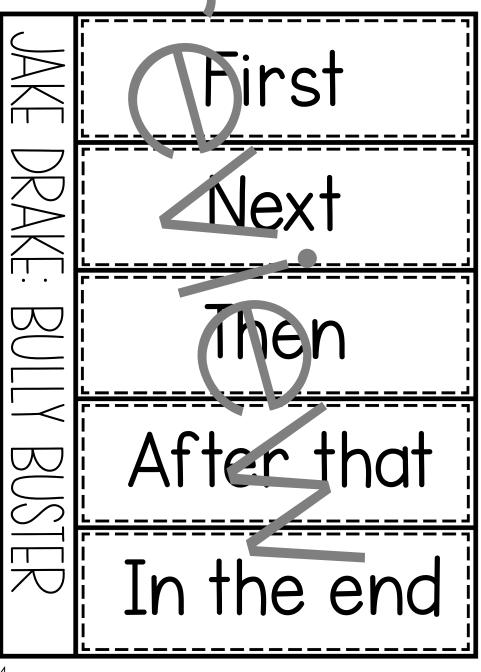


Name:

Chapter Summary

<u>Directions</u>: Cut out at diglue into your interactive notebook. Lift the flaps, and write a chapter summary. Include the most important events from the beginning, middle, and end of the chapter. Be sure to write the most important characters' names and include information about the setting!

Glue down the rectangular strip only



ut flaps

22

Author's Message

<u>Directions</u>: Cut out at d glue into your interactive notebook. When authors write a story, they often have a message, or lesson, for their readers. What might the author's message be in *Jake Drake*: *Bully Buster*? Write about it below. Then, lift the flap and ten now this message applies to *your* life.

Glue down the rectangular strip only



Name:	Chapter I
-------	-----------

<u>Directions</u>: Answer e 1ch questich in complete sentences. Look back in the story to provide evide, ce for your thinking.

1. Complete the following chart describing each bully Jake Drake has encountered.

Age/Grade	Bully's Name	Bully's Actions
3 years old	Nose Boy	ate Jake's cookies and took his swing
preschool	Mike Rada-Destructo	destroyed everything Jake made
kindergarten	Kenny Russel-King Bump	bumped Jake at all the worst times
l st grade	Jack Lerner-The Figt	hit Jake's lunch bag and things close to Jake

2. Give 4 reasons Jake Drake shares that explain why he is a Bully-Magnet.

He's a kid who is just the right size, has no a der sibling, is not a tattle-tale, and

is kind of brainy.

3. What happens to Jake Drake in second grade that leads him to become Jake Drake, Bully Buster?

He was picked on by a Certified Grade-, Super Bully.

Naı	me:Chapter 2
	ections: Answer e ich questich in complete sentences. Look back in the by to provide evide, ce for your thinking.
i	At the end of the chapter, Jake Drake writes, "Link Baxter, wellhe got inside my head – and it only took him twenty minutes." Give 2 examples of how Link Baxter "got inside" Jake's head.
Link	smiled at Jake with beady eyes and said, "Jake. Okay." He bumped his
desl	k enough times that Jak is ne yous and starts messing up his own work.
	Jake has two rules about bullie. Write them below. (You may need to look back in chapter 1 for part of the answer.)
1)	Never try to tell the bully what' wrong. 2) If you tattle to the teacher,
†	things will get worse.
I	Good readers visualize as them.ead. This is like making a movie in your mind that matches what's happer. If you, the text. Draw your favorite part so far, just as you visualized it!
	Visualizations will vary.

Name: _	Chapter 3
	•

<u>Directions</u>: Answer each question in complete sentences. Look back in the story to provide evidence for your thinking.

 Complete a short summary of the events in chapter 3. Use the words in the word bank as help

WORD BANK			
bus Fake	e bully	name	Little League
First,	Jale is sitting the came by		us and Link gets on nk is a bully.
Next,	Link sits next to Jake. He calls him Fake Drake and makes fun of his name.		
Then,	Jake corrects him and tells him to call him Jake Drake. No v Lirk knows that Fake Drake bothers h.m.		
After that,	Link starts talking to another kid about the best Little League team in town. When it's time for Jake 10 gol. ff the bus, Link doesn't hear Jake asking him to move.		
Finally,		vill see him	stop as Jake! Jake at the bus stop ernoon.