
MODULE 3: Week I

ints READING



week ONE

- Never Give Up!
 - ✓ Identify Claim
- Rent Party Jazz
 - ✓ Synthesize
 - ✓ Author's Craft: Language
 - ✓ Plot
 - ✓ Theme



CONTENTS & EXPLANATION

6	Essential Question	Students journal write to answer the essential question.	
7	Big Idea Words * Interactive Notebook	On the front, students write the meaning of each Big Idea Word. Then, students lift the flaps and write a list of synonyms of each Big Idea Word. * This page is cut and pasted into the student's interactive notebook.	
8	Identify Claim	Students identify the author's claim and support the claim with 3 pieces of evidence from the text.	
9	Support the Author's Claim	Students give 3 pieces of evidence to support the provided claim.	
10	Synthesize	Students record what they think, what they learn, and what they know now as they synthesize their thinking.	
П	Author's Craft: Formal and Informal Language	Students record examples of formal and informal language within the text.	
12	Plot	Students complete the story map, including information about the characters, setting, important plot events, problem, and resolution.	

CONTENTS & EXPLANATION

13	Plot * Interactive Notebook	Students lift the flaps and write about the plot, including the problem and resolution.	
		* This page is cut and pasted into the student's interactive notebook.	
4	Theme	Students identify the theme of the story and support the theme with 4 details.	
15	Supporting the Theme	Students support the provided theme with 4 details from the text.	
16	Theme *Interactive Notebook	On the front, students write the theme. They lift the flaps and write 3 details to support the theme.	
		* This page is cut and pasted into the student's interactive notebook.	
17	Text Questions	Students answer the text-dependent comprehension questions.	
18	Critical Vocabulary	Students use the glossary to define each vocabulary word. They write the words into sentences.	
9	Critical Vocabulary *Interactive Notebook	Students lift the flaps and write the meanings of each vocabulary word.	
20	Critical Vocabulary: Context Clues	Students use context clues to complete each sentence with the correct vocabulary word.	
21	Critical Vocabulary: Definition Matching	Students match each word to its definition.	

CONTENTS & EXPLANATION

22	Vocabulary: Synonyms	Students cut and paste words next to their synonyms.	
23	Vocabulary: Antonyms *Interactive Notebook	Students lift the flaps and write an antonym for each word.	
		* This page is cut and pasted into the student's interactive notebook.	
24	Vocabulary: Suffixes	Students review the meanings of each suffix. Then, they match each word to its definition.	
25	Spelling: 3 Times Each	Students write the spelling words three times each.	
26	Spelling: 3 Times Each Review & Challenge	Students write the Review and Challenge words three times each.	
27	Spelling Sort	Students sort the spelling words by vowel sound.	
28	Spelling Sentences	Students choose 8 spelling words to write into sentences.	
29	Spelling Sort *Interactive Notebook	Students lift the flaps and write the words according to vowel sound.	
		* This page is cut and pasted into the student's interactive notebook.	
30- 45	Answer Keys	All pages with applicable answer keys are provided.	
46	Credits and Terms of Use	Thank you to the clip artists and font writers!	

ESSENTIAL QUESTION >>> >>>>>

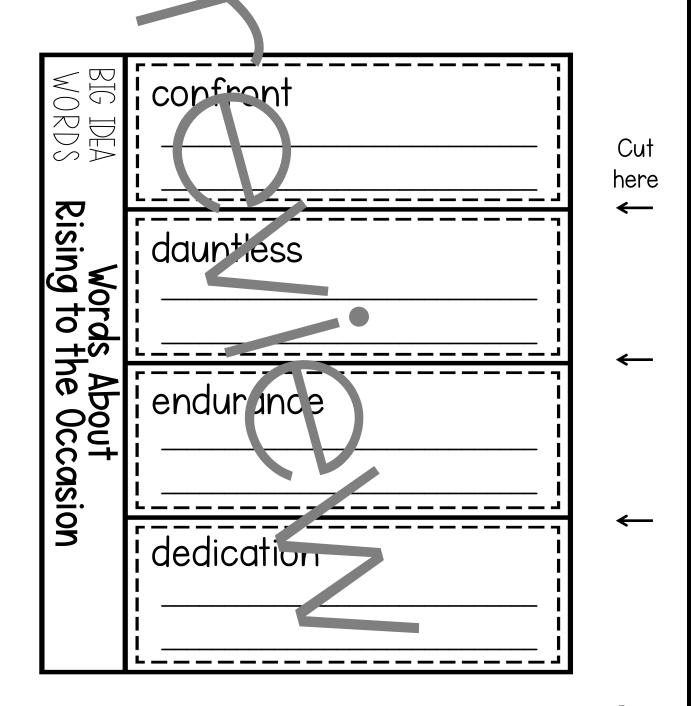


What does it take to meet a challenge?

BIG IDEA WORDS Yords About Rising to the Occasion

<u>Directions</u>: Cut out and glue into your interactive notebook. On the front, write the meaning of each Big idea Word. Then, lift the flaps and write synonyms for each word. List as many synonyms as you can!

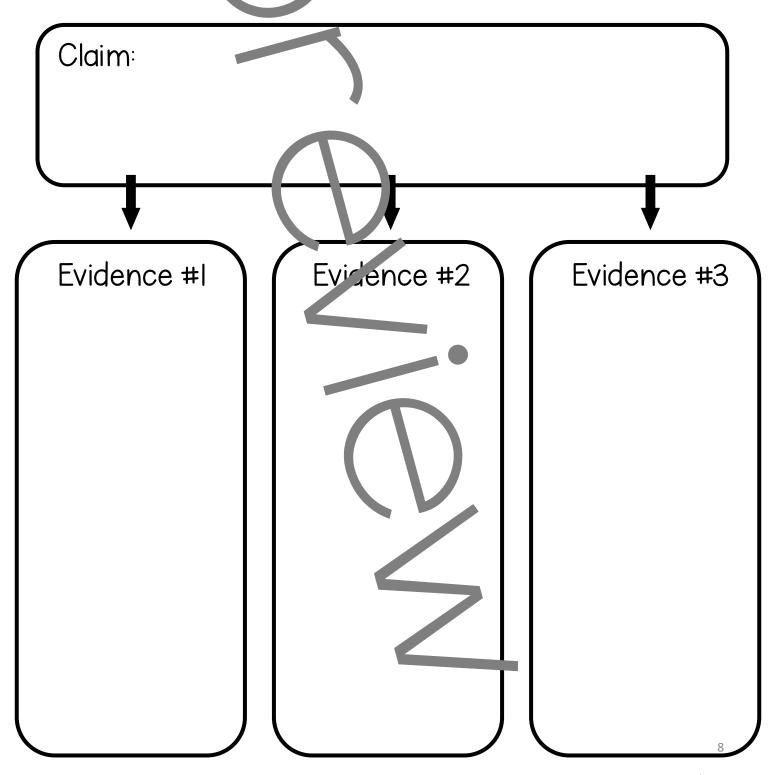
Glue down this rectangular strip only



Name:

IDENTIFY CLAIM >>>> a claim is the author's opinion they try to prove with evidence

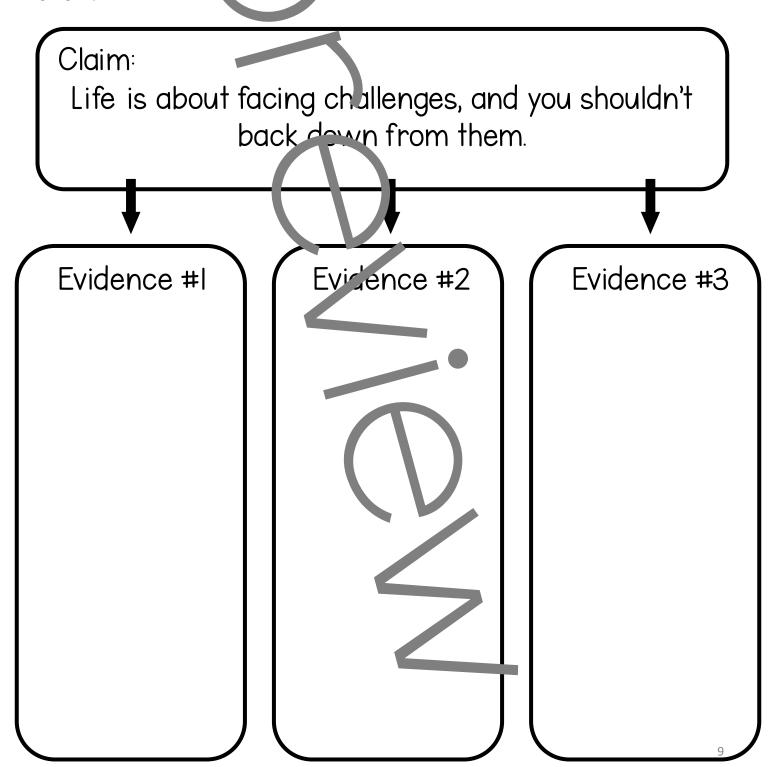
<u>Directions</u>: Write the author's claim in the text. Then, support the author's claim with three pieces of evidence from the text.



Name:

IDENTIFY CLAIM >>>> a claim is the author's opinion they try to prove with evidence

<u>Directions</u>: Support the author's claim with three pieces of evidence from the text.



SYNTHESIZE »»» thinking changes and new ideas form

<u>Directions</u>: As you read, record your thinking about the story. This may include connections you have to the story. As you learn new information, record it below. Use you thinking and new information to form new ideas!

What I think	What I'm learning	What I know NOW!

Rent F	Party	Jazz
--------	-------	------

AUTHOR'S CRAFT: LANGUAGE >>>>



words & phrases that add interest

<u>Directions</u>: Authors (se both for mal and informal language in their writing. Informal language con show readers how people talk, set a tone, and give a character a "voice." Record examples of formal and informal language from the story.

Examples of 🌙	Page	Examples of
Formal Language		Informal Language
		11
	Examples of Formal Language	Examples of Formal Language

Name:


PLOT

>>>> characters + setting + events = PLOT

<u>Directions</u>: As you read, complete the graphic organizer. Take notes about the important characters, the setting (where and when the story takes place), and the pict (ine story events.)

Characters

Setting



Resolution



Name: _____

PLOT

>>>> characters + setting + events = PLOT

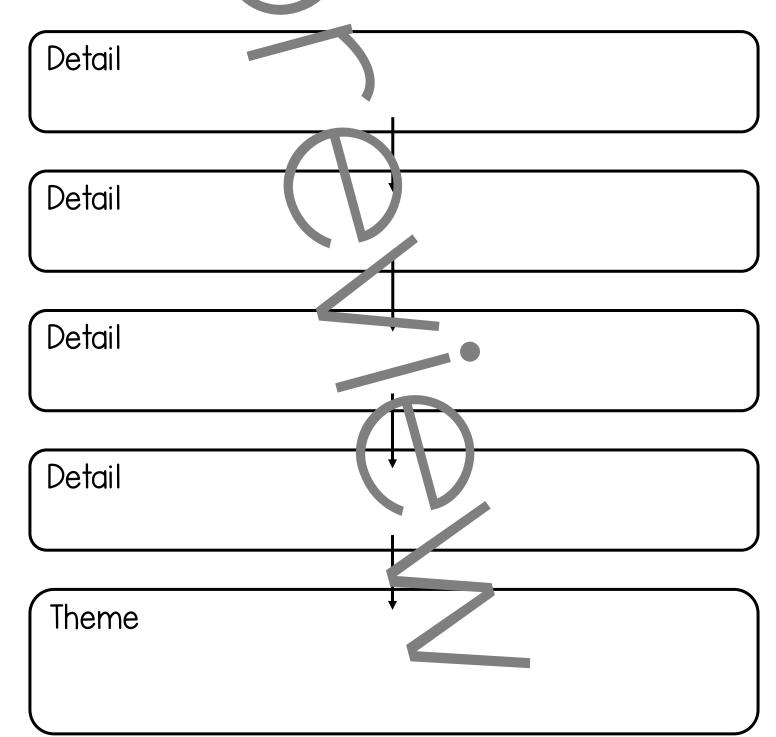
<u>Directions</u>: Cut out and glue into your interactive notebook. Lift the flaps and write about the problem, nain story events, and the resolution.

↓ Glue down this rectangular strip only

Rent Pa	rty Jazz	PLOT
PROBLEM		RESOLUTION
	Cut here	-

THEME >>>> main message, moral, or lesson

Directions: Support he theme with 4 details from the story.



THEME >>>> main message, moral, or lesson

<u>Directions</u>: Support he theme with 4 details from the story.

Detail

Detail

Detail

Detail

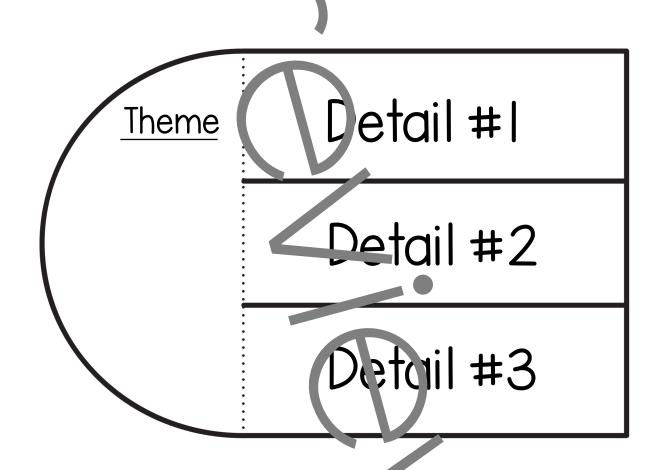
Theme

When people work together, they can overcome obstacles.

Name: _____

THEME >>>> main message, moral, or lesson

<u>Directions</u>: Cut out and glue into your interactive notebook. On the front, write the theme. Lift the flaps and write three important details that show the theme of the story.



Cut on the solid lines and fold on the dotted lines.

TEXT QUESTIONS >>>>>

<u>Directions</u>: Answer each question in complete sentences. You will need to look back in the story to find your answer and to provide text evidence.

1. What is the main problem the characters face in this story?

2. Explain why Mama doesn't vant conny to get a second job even though they need the noney

3. On page 177, why do you think the author refers to Smilin' Jack's instrument as a "magic" horn?

4. At the end of the story, why might Sor by have never wanted the night to end?

CRITICAL VOCABULARY >>>>>

<u>Directions</u>: Define each word using the glossary. Then, write each vocabulary word into a senter ce that shows you understand the meaning of the word.


WORD	DEFINITION	SENTENCE
auction		
drifting		
damp		
spare		
verses		
chorus		
brimming		

CRITICAL VOCABULARY



Directions: Cut out and glue into your interactive notebook. Lift the flaps, then write the definition of each vocabulary word.

Glue down this rectangular strip only



CRITICAL VOCABULARY: CONTEXT CLUES >>>>



Directions: Use context clues (dues within the sentence) to complete each sentence using the vicabular words.

auction	drifting	damp	spare
verses	chorus	brimming	

- Ι. We pretend the ____ leaves are boats racing down the creek.
- "Does anyone have an extra give stick they can _____ 2 asked Zachariah.
- mittens made my hands feel cold. After ice skating, my ____ 3.
- I had to walk carefully with my mug because it is _____ 4. with hot chocolate.
- We will memorize the different _ 5. _____ of the song for the Winter Performance.
- The part of the song that repeats is called the ______. 6.
- At the _____, Mr. and Mrs. Brown won the painting 7. because they bid the most money.

CRITICAL VOCABULARY: DEFINITIONS >>>>

a little wet

Directions: Write the letter of the correct match.

VOCABULARY

auction

DEFINITION

drifting

spare

damp

verses

chorus

brimming

something extra you have and don't really need

moving slowly without direction

part of the song repeated after each verse

different parts of the song that change

full and about to overflow

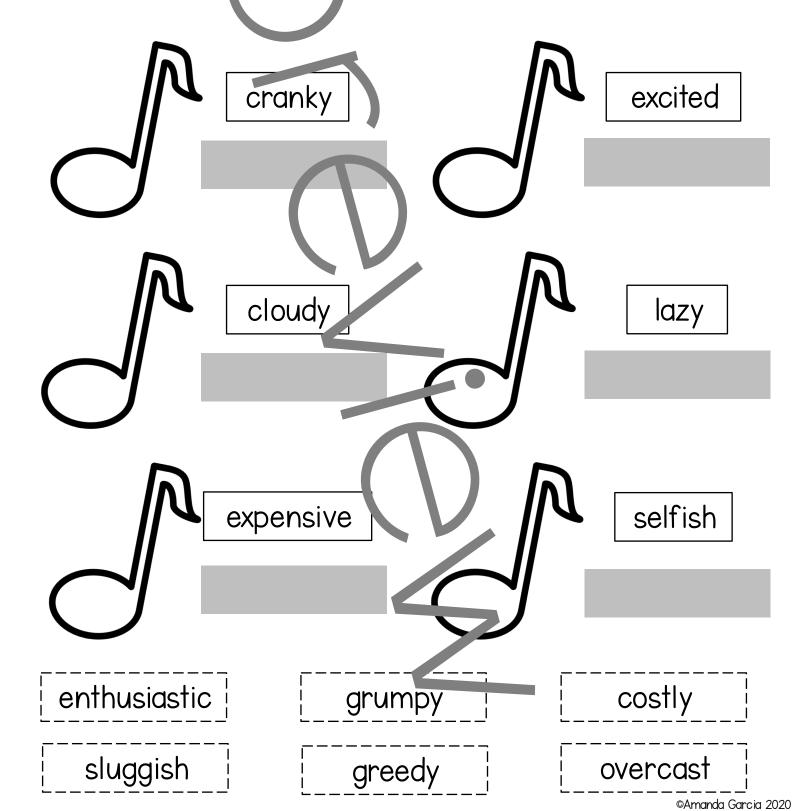
event where items are sold to the person offering the most money

Name: _____

VOCABULARY: SYNONYMS >>>>

words with similar meanings

<u>Directions</u>: Cut and paste each word next to its synonym.



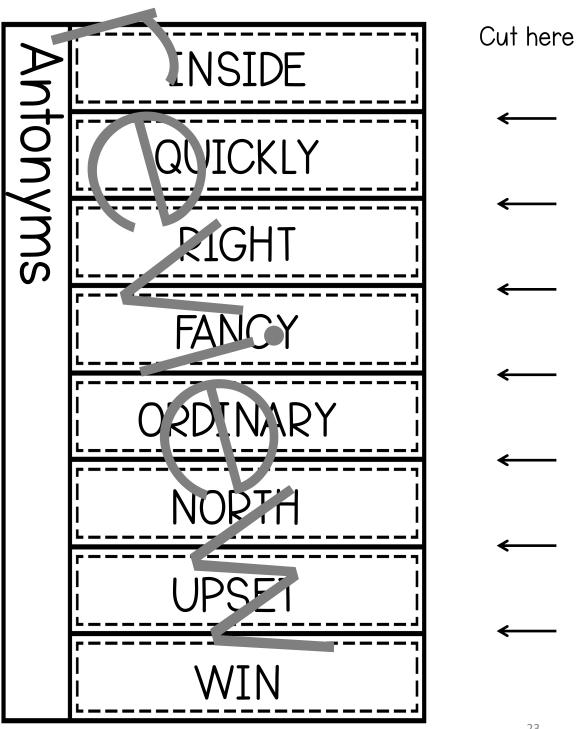
VOCABULARY: ANIONYMS »»»



words with opposite meanings

<u>Directions</u>: Cut out and glue into your interactive notebook. Lift the flaps and write an antonyin for each word.

Glue down this rectangular strip only



Name:

VOCABULARY: SUFFIXES >>>>

<u>Directions</u>: Read the meaning of each suffix. Match the words to their definitions.

$$-ful =$$
 full of $-ous =$ having the qualities of

WORD DEFINITION

careful a. full of help

humorous ____ b. having humor

endless ___ d being without help

fearless ___ e. full of pain

adventurous ___ f. being full of care

painful __ g. without an end

helpful ___ h. being without care

furious ___ i. naving no fear

helpless ___ j. having fury

SPELLING: 3 TIMES FACH >>>>

<u>Directions</u>: Write the spelling wo ds three times in your neatest handwriting.

1.	bloom		_		
2.	cookbook				
3.	tool				
4.	shampoo				
5.	put				
6.	wool				
7.	stool				
8.	proof				
9.	prove				
10.	group				
11.	brook				
12.	foolish				
13.	bush				
14.	crooked				
15.	booth				
16.	raccoon				
17.	hook				
18.	groom				
9.	roof				
20.	soup				25

REVIEW & CHALLENGE: 3 TIMES EACH >>>>

<u>Directions</u>: Write the spelling wo ds three times in your neatest handwriting.

R	Review	
21.	fruit	
22.	crew	
23.	trunk	
24.	rescue	
Ch	nallenge	
25.	cartoon	
26.	choose	
27.	childhood	
28.	bookstore	

SPELLING SORT »»»

Directions: Write the spelling words into the correct sort.

<i>oo</i> sounds	like
took	1

oo sounds like pool

- I. bloom
- 2. cookbook
- 3. tool
- 4. shampoo
- 5. put
- 6. wool
- 7. stool
- 8. proof
- 9. prove
- 10. group
- II. brook
- 12. foolish
- 13. bush
- 14. crooked
- 15. booth
- 16. raccoon
- 17. hook
- 18. groom
- 9. roof
- 20. soup

<u>Directions</u>: Circle 8 spelling words. Write the 8 words in sentences. Underline the spelling word in the sentence.

- I. ______
- 2.
- 3.
- 4.
- 5.
- 6.
- 7.
- 8.

- I. bloom
- 2. cookbook
- 3. tool
- 4. shampoo
- 5. put
- 6. wool
- 7. stool
- 8. proof
- 9. prove
- 10. group
- II. brook
- 12. foolish
- 13. bush
- 14. crooked
- 15. booth
- 16. raccoon
- 17. hook
- 18. groom
- 9. roof
- 20. soup

SPELLING SORT >>>>

<u>Directions</u>: Cut out and glue into your interactive notebook. Lift the flats and write the spelling words into the correct sort.

Never Give Up! *and* Rent Party Jazz Glue down the rectangular strips only oo soungs like took oo sounds like poo

Cut here

- block
- 2. shown
- oatmeal 3.
- wrote 4.
- fellow 5.
- scold 6.
- coast 7.
- odd 8.
- 9 locate
- 10. slope
- throat 11.
- 12. host
- online 13.
- shock 14.
- solve 15.
- 16. known
- 17. remote
- stock 18.
- 19 boast
- 20. globe

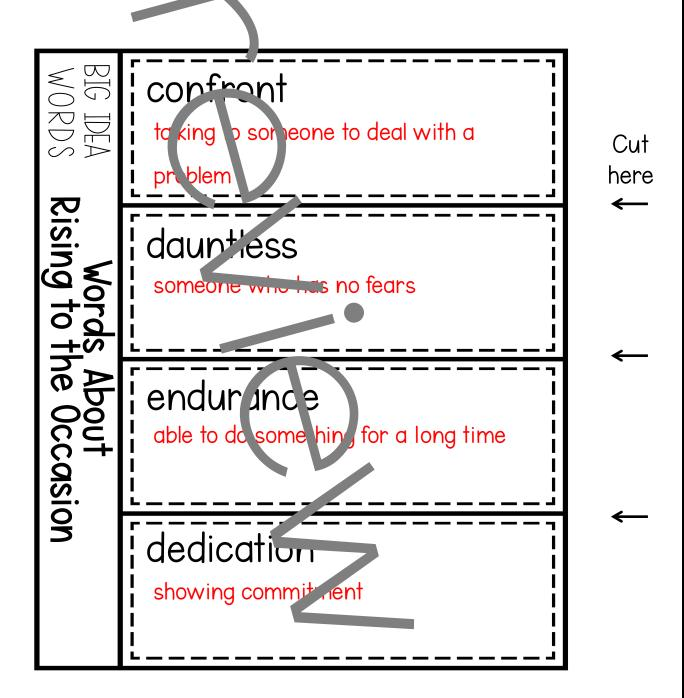
week ONE

ANSWER KEYS

BIG IDEA WORDS Yords About Rising to the Occasion

<u>Directions</u>: Cut out and glue into your interactive notebook. On the front, write the meaning of each Big idea Word. Then, lift the flaps and write synonyms for each word. List as many synonyms as you can!

Glue down this rectangular strip only



IDENTIFY CLAIM >>>> ac

a claim is the author's opinion they try to prove with evidence

<u>Directions</u>: Support the author's claim with three pieces of evidence from the text. Sample ans vers below.

Claim:

Life is about facing challenges, and you shouldn't back down from them.



Evidence #2

diving up can become a bad habit, so it's important to be dauntless instead

Evidence #3
Sometimes
we will try to
meet a
challenge and
fail. But failure
helps us to
learn, grow,
and get
stronger.

SYNTHESIZE »»» thinking changes and new ideas form

<u>Directions</u>: As you read, record your thinking about the story. This may include connections you have to the story. As you learn new information, record it below. Use you Hamiking and new information to form new ideas! Answers will vary based on students' prior knowledge. Sample answers below:

What I think	What I'm	What I know
	learning	NOM!
I know that rent is something you have to pay each month in order to live somewhere.	I lea med that if you fon't pay your rent on time, you can get kicked out a your home.	I know that paying rent on time is important and when people work together, it's easier to reach goals.
I think that kids shouldn't have to work a job AND go to school.	There are times when everyone in the family has to help.	Kids are capable of many things and they can help their families in many ways.
		33