

(ONTENTS

Listed below are the responses included in this unit. There are reading responses for every chapter. The reading strategy pages can be used throughout the book.

PAGE	
5	A Note to the Teacher
6	Common Core Alignment
7	Student Packet Cover Page
8	Strategy Page I: Prediction Chart
9	Strategy Page 2: Questioning Chart
10	Strategy Page 3: Making Connections Chart
II	Interactive Vocabulary Ch. I
12	Definition Matching Ch. I
13-14	Chapter I: Text-dependent questions, noting details, characterization, inferring
15	Interactive Vocabulary Ch. 2
16	Definition Matching Ch. 2
17	Chapter 2: Noting details, text-dependent questions, predicting
18	Interactive Vocabulary Ch. 3
19	Definition Matching Ch. 3
20	Chapter 3: Picture summary
©Amanda Garcia 2014	

(ONTENTS

Listed below are the responses included in this unit. There are reading responses for every chapter. The reading strategy pages can be used throughout the book.

PAGE		
21	Interactive Vocabulary Ch. 4	
22	Definition Matching Ch. 4	
23	Chapter 4: Text-dependent questions, supporting a drawn conclusion, making connections,	
24	Interactive Vocabulary Ch. 5	
25	Definition Matching Ch. 5	
26	Chapter 5: Character Map	
27	Interactive Vocabulary Ch. 6	
28	Definition Matching Ch. 6	
29	Chapter 6: Chapter summary	
30	Interactive Vocabulary Ch. 7	
31	Definition Matching Ch. 7	
32	Chapter 7: Drawing conclusions	
33	Interactive Vocabulary Ch. 8	
34	Definition Matching Ch. 8	
35-36 ©Amanda Garcia 2014	Chapter 8: Text-dependent questions, supporting drawn conclusions, predicting, problem and solution	

(ONTENTS

Listed below are the responses included in this unit. There are reading responses for every chapter. The reading strategy pages can be used throughout the book.

PAGE	
37	Interactive Vocabulary Ch. 9
38	Definition Matching Ch. 9
39-40	Chapter 9: Visualizing, sequence of events, using transition words
41	Interactive Vocabulary Ch. 10
42	Definition Matching Ch. 10
43-44	Chapter 10: Noting details, inferring, text- dependent questions, characterization, making connections
45	My Favorite Part
46	Interactive Bonus Page: Character Study
47	Interactive Bonus Page: Chapter Summary
48-51	Answer Key: Reading Responses
52-71	Answer Key: Vocabulary Pages
72	Credits and Terms of Use

RAMONA FOREVER A Note to the Teacher

Thank you for your purchase of this *Ramona Forever* unit! I believe it will guide your students through each chapter clearly, and that they will be challenged to deepen their thinking as they read.

Inside, you will find:


- Strategy pages to be used throughout the story for Making Predictions, Asking Questions, and Making Connections
- A reading response page for each chapter that varies in question style and targeted reading skills
- Interactive vocabulary pages for every chapter; 5 words are studied per chapter
- A Novel Packet Cover Page
- Bonus Interactive pages to be used at any time during the novel study; students can write a Chapter Summary and complete Character Studies about two important characters
- A complete Common Core alignment guide for each chapter

These pages can be easily adapted for use in your Reader's Workshop, completed independently, in small groups, and in literature circles.

Please feel free to reach out to me with any questions or comments! <u>garciaresources@icloud.com</u>

(OMMON (ORE ALIGNMENT

	2 nd GRADE	3rd GRADE	4 ^{IL} GRADE	5 ⁴¹ GRADE
(HAPTER 1	к L. 2.1 F. L. 2.3	R.L. 3.1 R.L. 3.3	R.L. 4.1 R.L. 4.3	R.L. 5.1
(HAPTER 2	R.L. 2 1	R.L. 3.1	R.L. 4.1	R.L. 5.1
(HAPTER 3	R.L. 2.2	R.L. 3.2	R.L. 4.2	R.L. 5.2
(HAPTER 4	R.L. 2.1 R.L. 2.3	R.L. 3.1 R.I. 3.3	R.L. 4.1 R.L. 4.3	R.L. 5.1
(HAPTER 5	R.L. 2.3	R.L. 3.3	R.L. 4.3	R.L. 5.2
(HAPTER 6	R.L. 2.2	R.L 32	R.L. 4.2	R.L. 5.2
(HAPTER 7	R.L. 2.1	R.L. 3.1 R.L. 3.5	R.L. 4.1	R.L. 5.1 R.L. 5.5
(HAPTER 8	R.L. 2.1 R.L. 2.3	R.L. 3.1 R.L. 5.3	R.L. 4.1 R.L. 4.3	R.L. 5.1 R.L. 5.2
(HAPTER 9	R.L. 2.2	R.L. 3.2	R.L. 4.2	R.L. 5.2
(HAPTER 10 ©Amanda Garcia 2014	R.L. 2.1 R.L. 2.3	R.L. 3.1 R.L. 3.3 R.L. 3.6	R.L. 4.1 R.L. 4.3	R.L. 5.1 R.L. 5.2

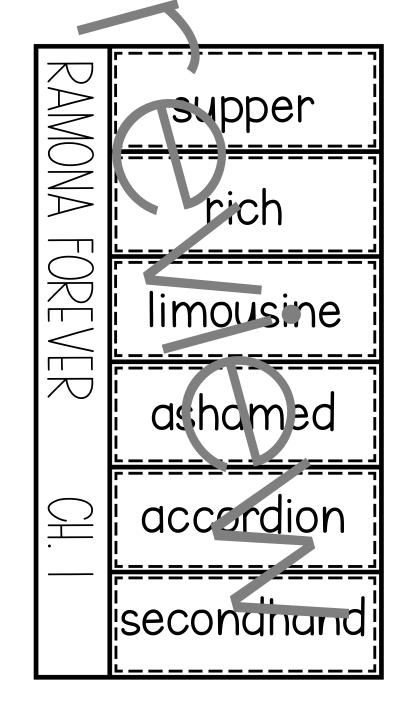


RAMONA FOREVER		PREDICTION (HART
Name:		
know about the st background know		
		PREDICTION
	(I think	_ will happen because)
(HAPTER 1		
(HAPTER 2		
(HAPTER 3		
(HAPTER 4		
(HAPTER 5		
(HAPTER 6		
(HAPTER 7		
(HAPTER 8		
(HAPTER 9		
(HAPTER 10		8
©Amanda Garcia 2014		õ

VO(ABULARY (H. 1

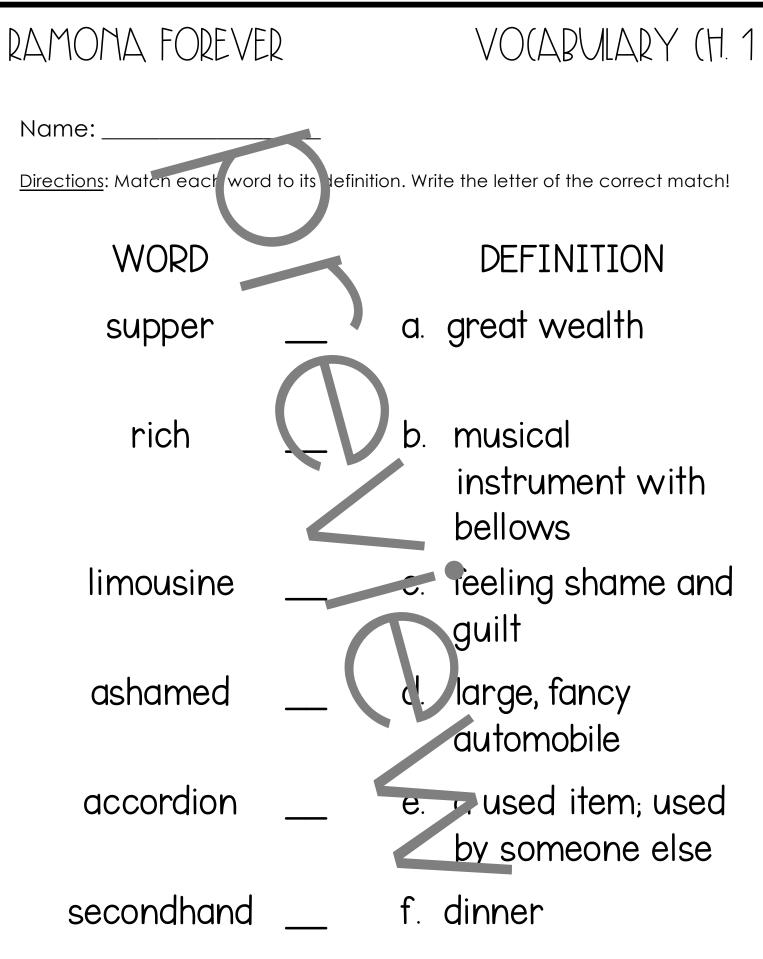
Name:

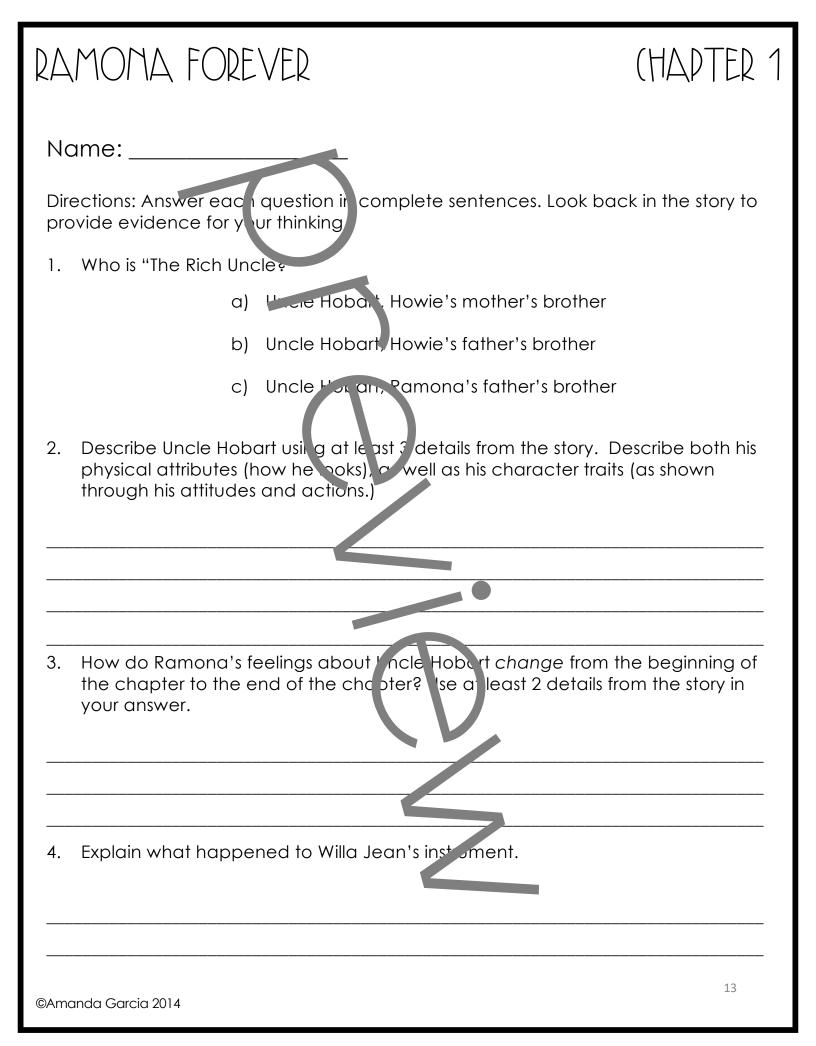
Directions: Cut out and glue into your interactive notebook. Lift the flaps and write the dictionary definition of each vocabulary word. Be sure you are finding the definition that matches the way the word is used in the text. Understanding the meaning of these words will map you to understand the story better!



Cut flaps

Glue down the rectangular strip only





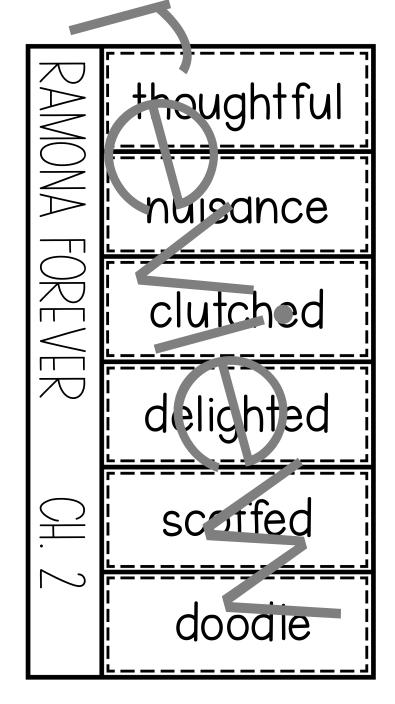
RA	MOMA FOREVER	(HAPTER 1
Nc	ame:	
	ections: Answer each question in complet ovide evidence for your thinking	e sentences. Look back in the story to
5.	Circle the word that best describes Mrs. K	čemp, Howie's grandma.
	unfair vorried	excited
Sup 	oport your choice with 2 details from the st	ory.
6.	Make an inference: Do YOU think Lowie' your thinking using details from the story i	
7.	Near the end of the chapter, Ran ona th	inks:
	The afternoon was not fuir, bu	n puther was it boring.
Sup 	oport Ramona's thinking with at least 3 de	tuis from the story.
8.	Make a prediction on your Prediction Ch <i>Problem</i> . Based on what you've read so be?	•

©Amanda Garcia 2014



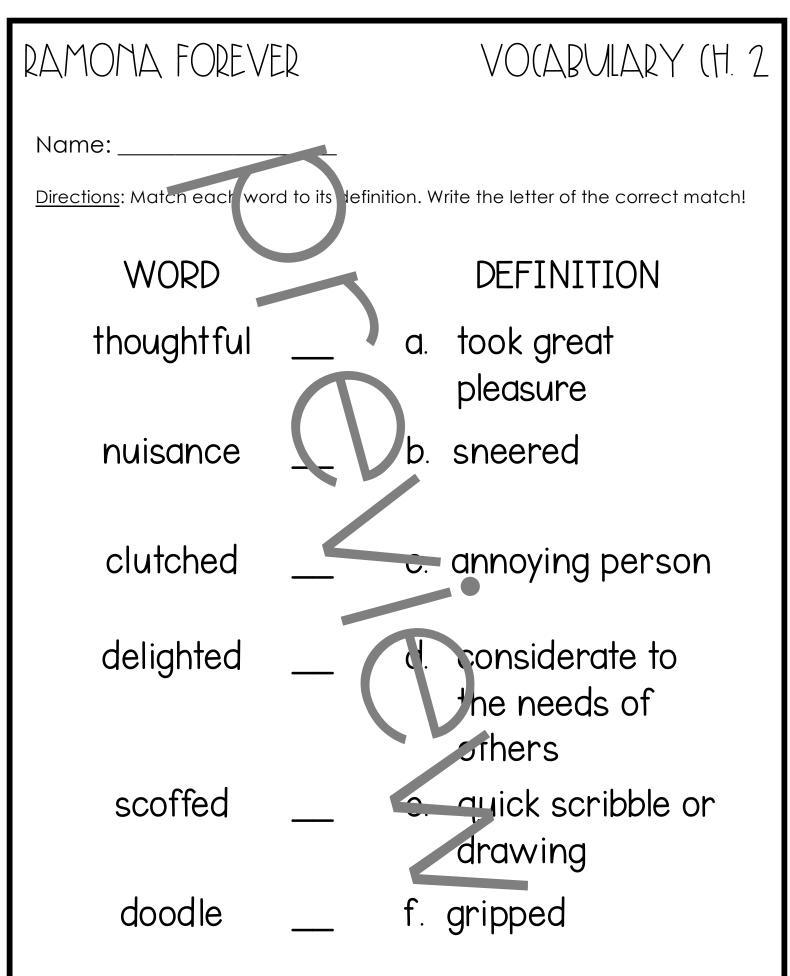
Name:

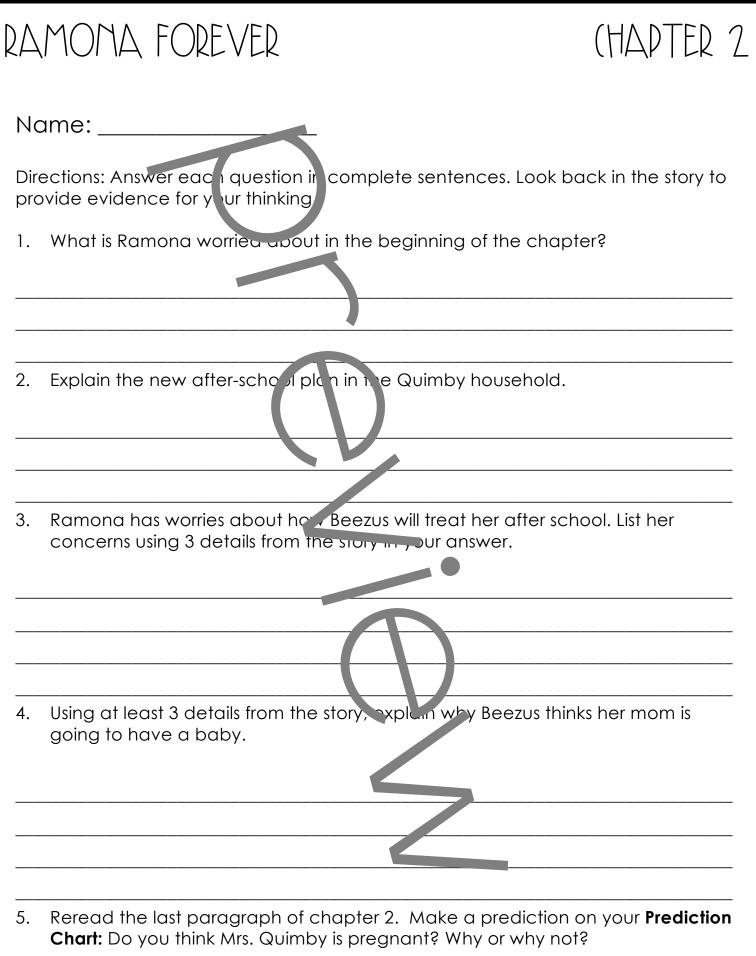
<u>Directions</u>: Cut out and glue into your interactive notebook. Lift the flaps and write the dictionary definition of each vocabulary word. Be sure you are finding the definition that matches the way the word is used in the text. Understanding the meaning of these words will map you to understand the story better!



Cut flaps

Glue down the rectangular strip <u>only</u>

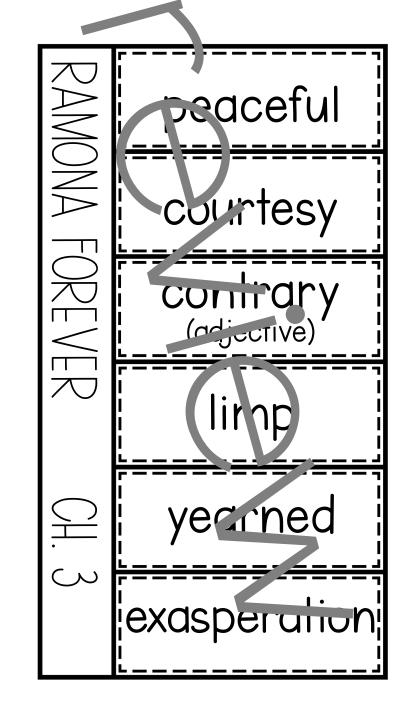






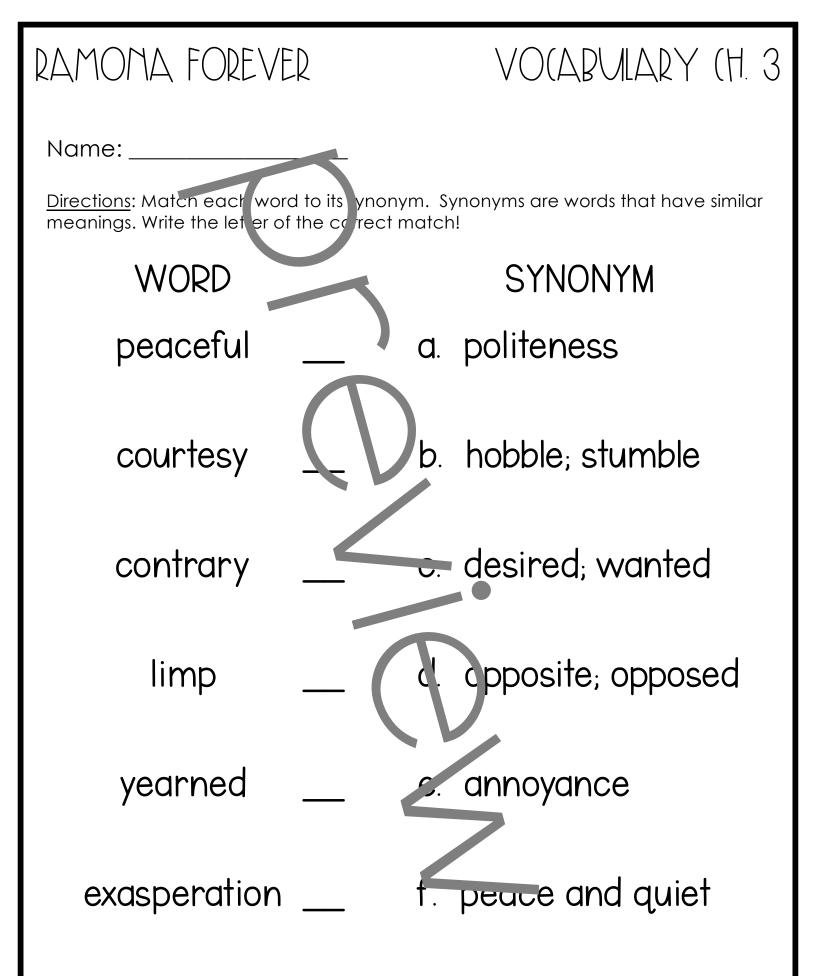
Name:

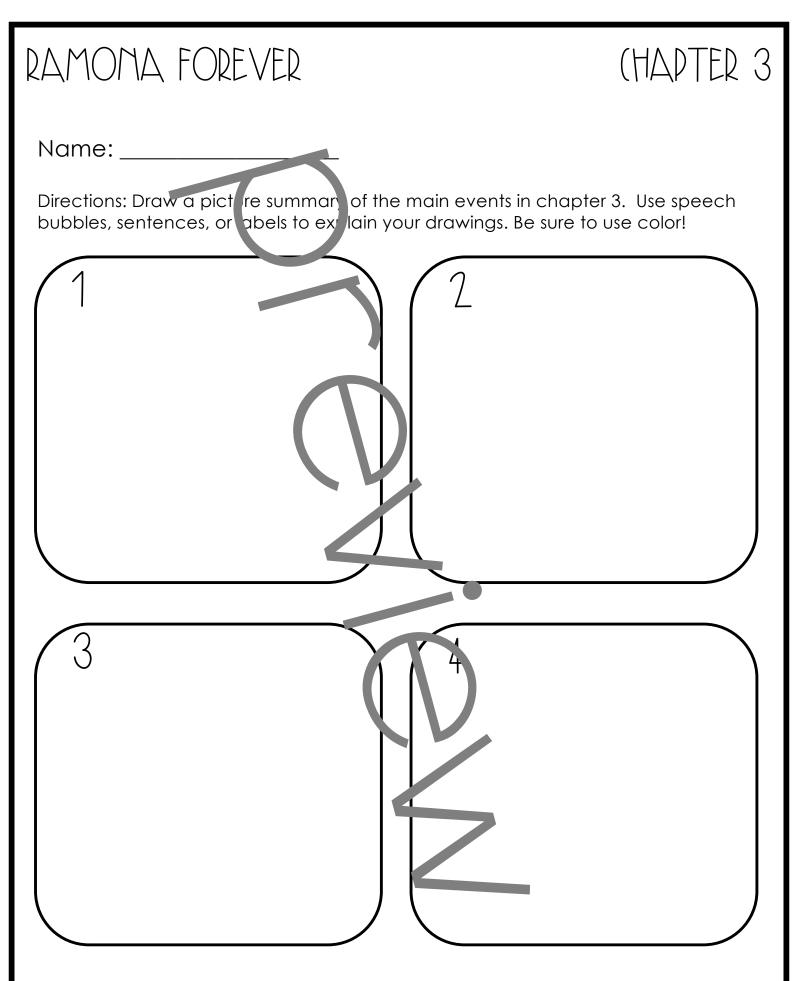
Directions: Cut out and glue into your interactive notebook. Lift the flaps and write the dictionary definition of each vocabulary word. Be sure you are finding the definition that matches the way the word is used in the text. Understanding the meaning of these words will map you to understand the story better!



Cut flaps

Glue down the rectangular strip <u>only</u>

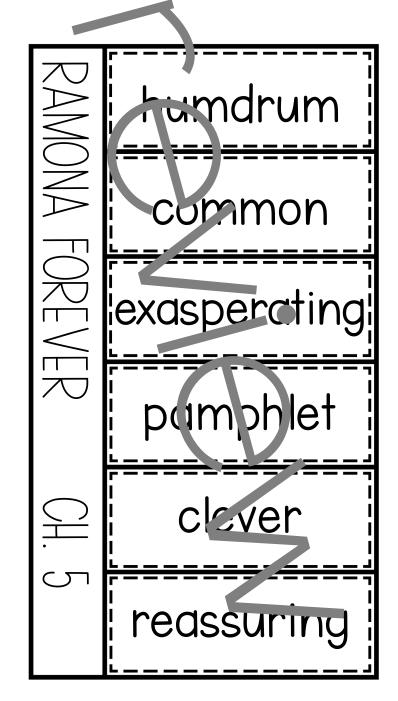




VO(ABULARY (H. 5

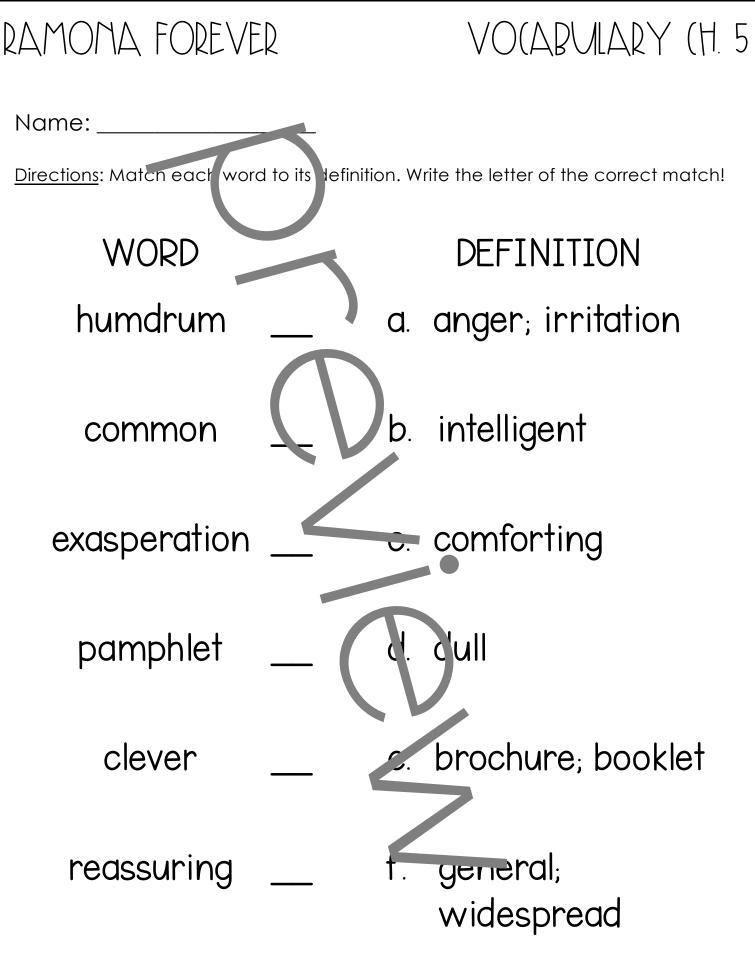
Name:

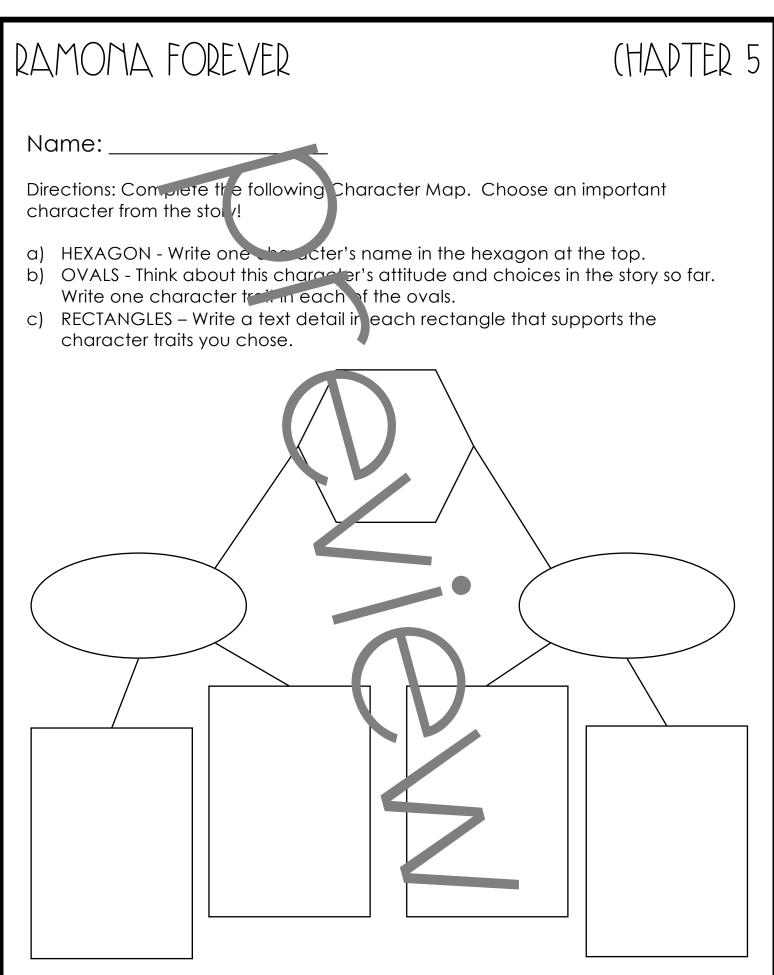
Directions: Cut out and glue into your interactive notebook. Lift the flaps and write the dictionary definition of each vocabulary word. Be sure you are finding the definition that matches the way the word is used in the text. Understanding the meaning of these words will map you to understand the story better!



Cut flaps

Glue down the rectangular strip only

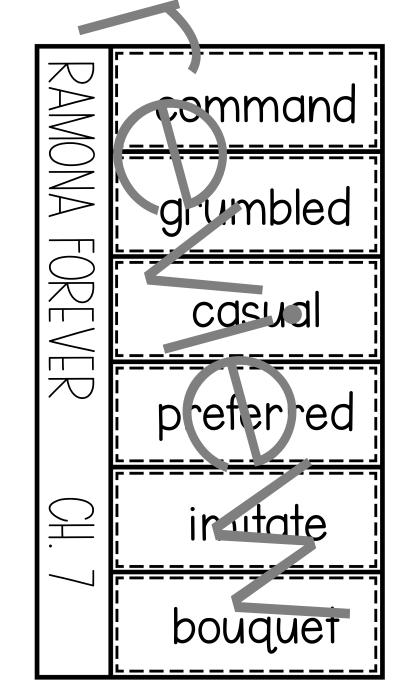




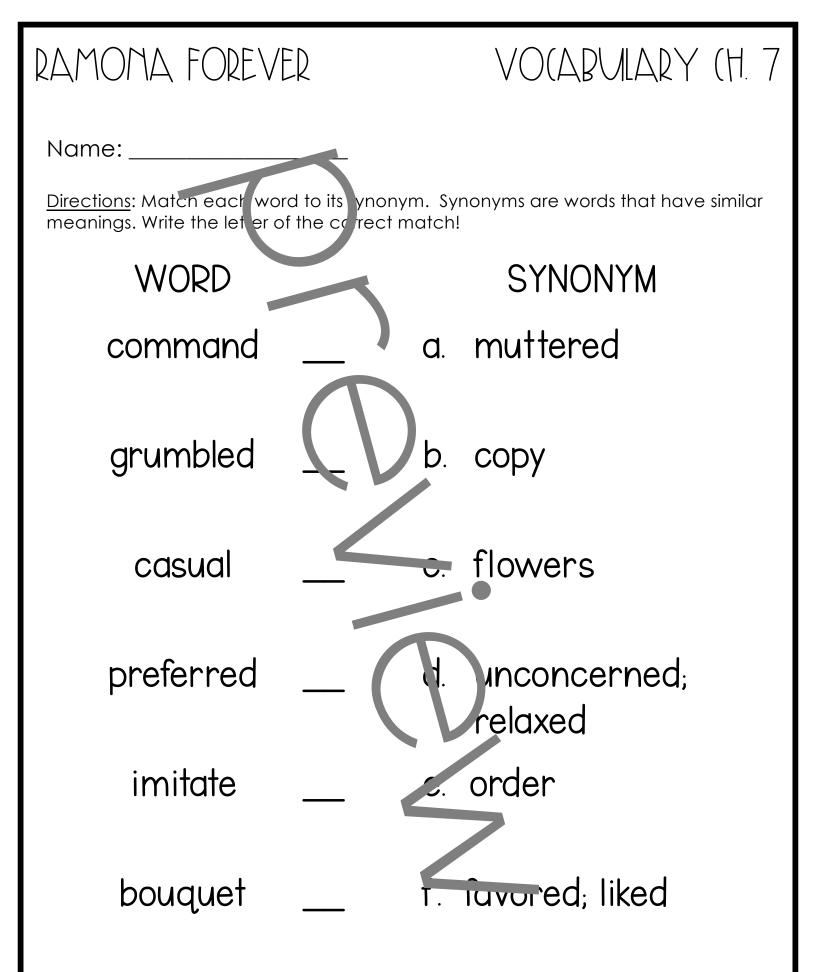
VO(ABULARY (H. 7

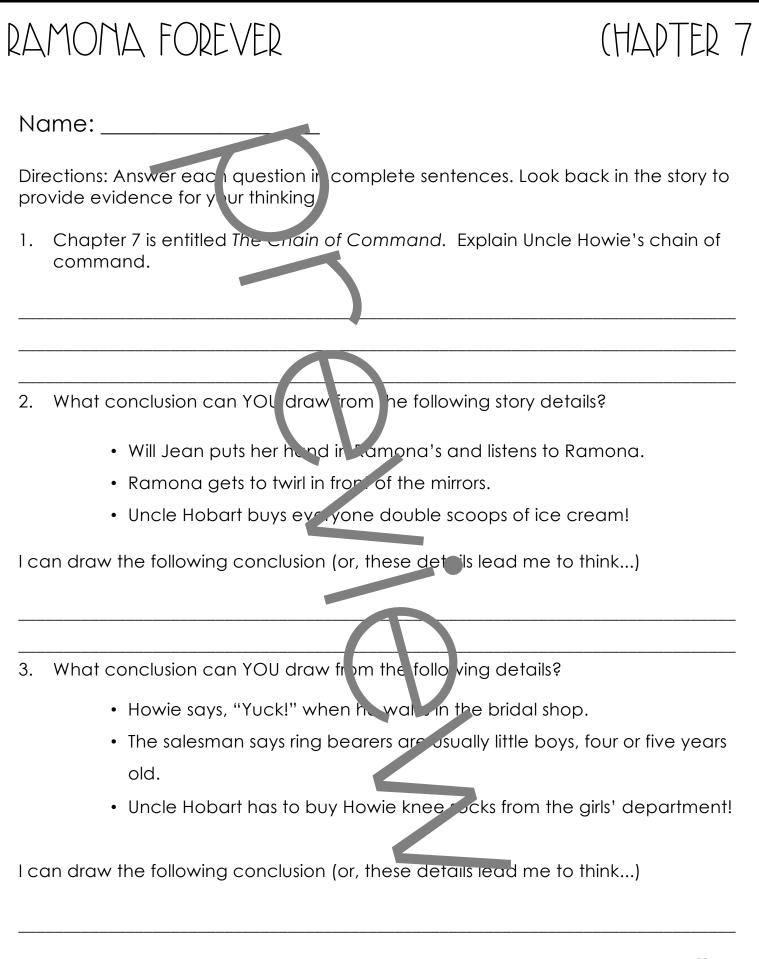
Name:

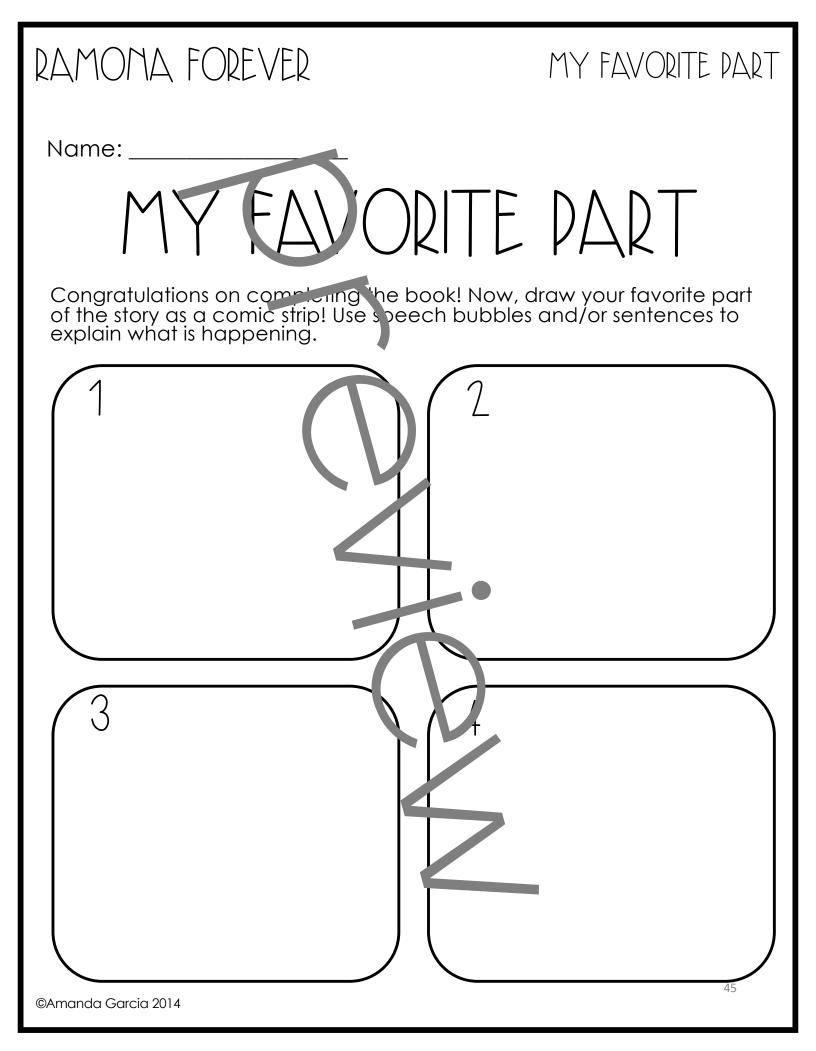
<u>Directions</u>: Cut out and glue into your interactive notebook. Lift the flaps and write the dictionary definition of each vocabulary word. Be sure you are finding the definition that matches the way the word is used in the text. Understanding the meaning of these words will map you to understand the story better!

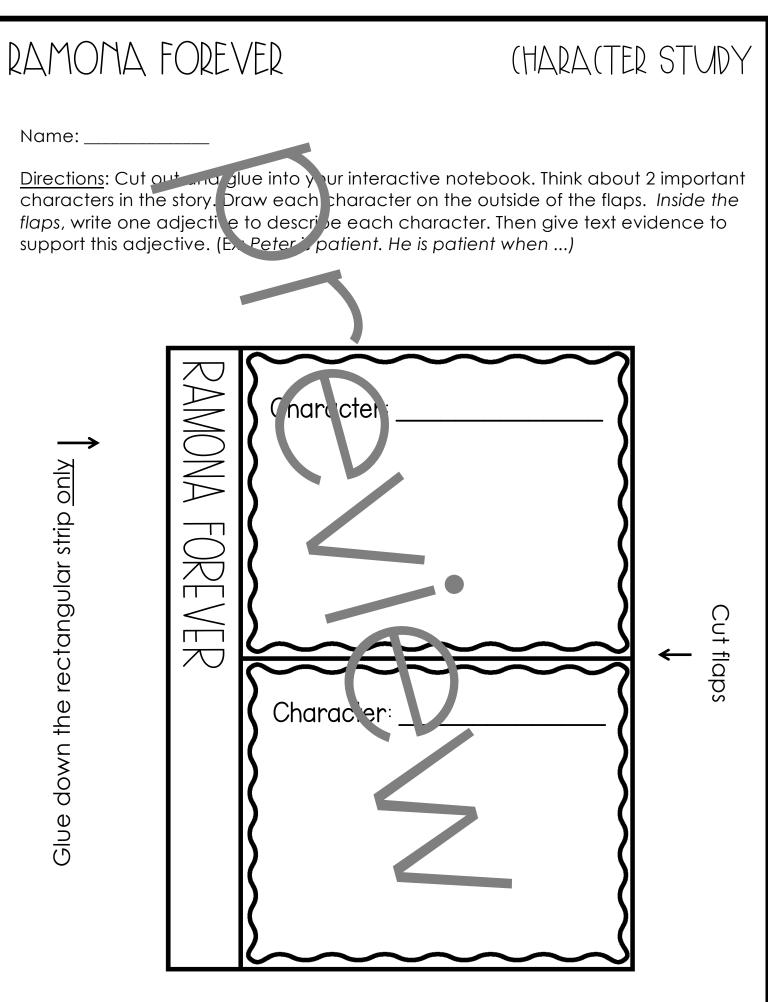


Cut flaps









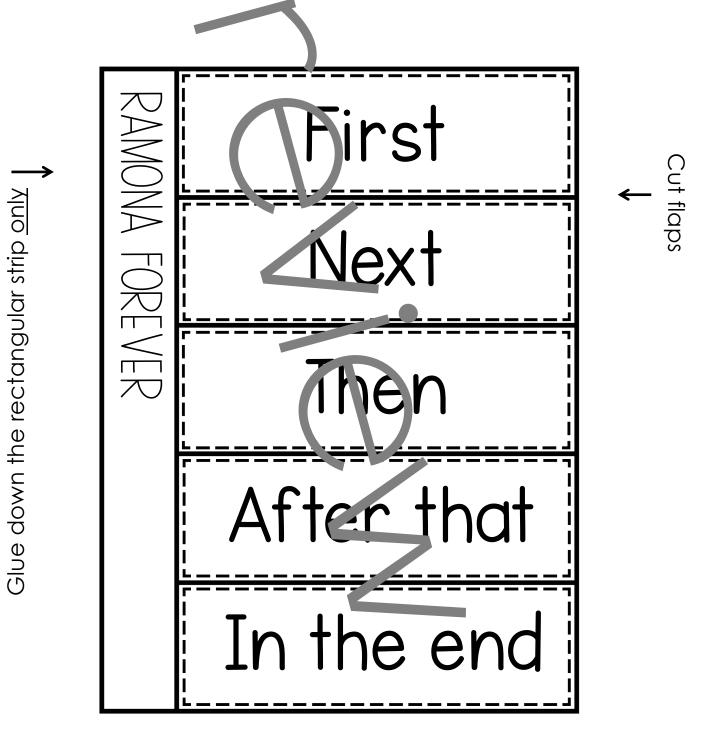
©2017 Amanda Garcia www.teacherspayteachers.com/Store/Amanda-Garcia



(HAPTER SUMMARY

Name: ___

Directions: Cut out and glue into your interactive notebook. Lift the flaps, and write a chapter summary. In clude the most important events from the beginning, middle, and end of the chapte. Be sure to write the most important characters' names and include information about the second!



READING REPORSES ANSWER KEY

Chapter 1

- 1. B
- 2. Uncle Hobart has b ond curly nair, played basketball in high school, is rich, was in Saudi Arabic, went to h gh school with Aunt Beatrice, teases Ramona, generous, always wanted a unicycle, buys a unicycle for Howie, adventurous
- 3. In the beginning she's eager 1, meet him and expecting someone "rich looking." In the end, she's annoyed by his teasing and is underwhelmed by him. He drives a muddy van ard is plain looking.
- 4. She stepped on the strap to pull the accordion up, and then sat on it, ruining it.
- 5. All choice are valid as long as they are supported with text evidence.
- 6. Inferences will vary.
- 7. It's not fair because she's being blarned for Willa Jean breaking the accordion. There is no present facther, she had to wait for Beezus to be ready before they could meet him, and then he calls her Howie's girlfriend and "entertaining." It's entertaining because Howie is learning how to ride the unicycle, he falls and blocknes his knee, Mrs. Kemp is annoyed with Uncle Hobart for buying the unicycle, he will Jean breaks the accordion, and Mrs. Kemp actually got mad at Willa Jean!
- 8. Predictions will vary.

Chapter 2

- 1. She's worried about how to tell her fan ily that she's never going back to Howie's house after school.
- 2. Beezus and Ramona will try staying home together after school for one week.
- 3. She thinks Beezus will act big, will be boss, and they may quarrel. There will be no one there to stop them.
- 4. Aunt Bea is always asking their mother have she is feeling; Mother doesn't eat dessert anymore; twice she threw up after breakfast.
- 5. Predictions will vary.

Chapter 3

Picture summaries will vary.



READING REPORTSES ANSWER KEY

Chapter 4

- 1. Beezus finds Picky-Pick, deud.
- 2. The family hear pizz a for dinner, so instead of calling Beezus Pie Face like normal, she calls her Pizza Face. Beezus thinks it's because her skin is blotchy.
- 3. They bury Picky-Picky all by inhemselves. They don't want to worry their mother, just like their dad asked. They apologize to one another about the Pizza Face argument and begin cleaning up before their parents get home.
- 4. Connections will vary.

Chapter 5

Character Maps will vary der endir g on the character chosen.

Chapter 6

Summaries will vary. Possible summary:

FIRST,	When Ramona bears that Uncle Hobart has a new girlfriend, she is sure that Uncle Hobart's girlfriend is Aunt Bea.
MEXT,	Aunt Bea and Uncle Lopart come over for dinner and she finds out they are getting married and moving to Alaska.
THEM,	The family decides to help them put on a wedding before they leave.
AFTER THAT,	Mr. Quimby announces he will give his frozen food warehouse socks to ' ncle Hobart since he's now a ShopRite manager.
FIMALLY,	The family explains that is not exactly the job he wants, but they are doing the best the, can.