

novel study



(ONTENTS

Listed below are the responses included in this unit. There are reading responses for every chapter. The reading strategy pages can be used throughout the book.

PAGE	
5	Note to the Teacher
6	Common Core Alignment
7	Student Packet Cover Page
8	Strategy Page 1: Prediction Chart
9	Strategy Page 2: Questioning Chart
10	Strategy Page 3: Making Connections Chart
II	Interactive Vocabulary Ch. I
12	Definition Matching Ch. I
13-14	Chapter I: Text-dependent questions, characterization, multiple meaning words, making connections
15	Interactive Vocabulary Ch. 2
16	Definition Matching Ch. 2
17-18	Chapter 2: Text-dependent questions, making connections, supporting the main idea, visualizing
<u> </u>	Interactive Vocabulary Ch. 3
20	Synonym Matching Ch. 3

Listed below are the responses included in this unit. There are reading responses for every chapter. The reading strategy pages can be used throughout the book.

PAGE	
21	Chapter 3: Inferring, text-dependent questions, supporting a drawn conclusion
22	Interactive Vocabulary Ch. 4
23	Definition Matching Ch. 4
24	Chapter 4: Text-dependent questions, cause and effect
25	Interactive Vocabulary Ch. 5
26	Synonym Matching Ch. 5
27-28	Chapter 5: Point of view, characterization, compound words, noting details, visualizing
29	Interactive Vocabulary Ch. 6
30	Synonym Matching Ch. 6
3l-32	Chapter 6: Chapter summary, text-dependent questions, supporting a drawn conclusion, predicting, connecting
33	Interactive Vocabulary Ch. 7

(ONTENTS

Listed below are the responses included in this unit. There are reading responses for every chapter. The reading strategy pages can be used throughout the book.

PAGE	
34	Definition Matching Ch. 7
35-36	Chapter 7: Text-dependent questions, noting details, making connections
37	Book Recommendation
38	Interactive Bonus Page: Character Study
39	Interactive Bonus Page: Chapter Summary
40-42	Answer Key: Reading Responses
43-56	Answer Key: Vocabulary Pages
57	Credits and Terms of Use

RAMONA AND HER MOTHER A Note to the Teacher

Thank you for your purchase of this *Ramona and Her Mother* unit! I believe it will guide your students through each chapter clearly, and that they will be challenged to deepen their thinking as they read.

Inside, you will find:

- Strategy pages to be used throughout the story for Making Predictions, Asking Questions, and Making Connections
- A reading response page for each chapter that varies in question style and targeted reading skills
- Interactive vocabulary pages for every chapter; 5 words are studied per chapter
- A Novel Packet Cover Page
- Bonus Interactive pages to be used at any time during the novel study; students can write a Chapter Summary and complete Character Studies about two important characters
- A complete Common Core alignment guide for each chapter

These pages can be easily adapted for use in your Reader's Workshop, completed independently, in small groups, and in literature circles.

Please feel free to reach out to me with any questions or comments!

garciaresources@icloud.com

Amahaa garciaresources@icloud.com

RAMONA and HER MOTHER (OMMON (ORE ALIGNMENT

	2nd GRADE	3rd GRADE	4 ^{IL} GRADE	5 ^H GRADE
(HAPTER 1	R.L. 2.1 R.L. 2.3 R.L. 2.1	R.L. 3.1 R.L. 3.3 R.L. 3.4 R.L. 3.6	R.L. 4.1 R.L. 4.3 R.L. 4.4	R.L. 5.1 R.L. 5.2 R.L. 5.4
(HAPTER 2	R.L. 2.1	R L. 3.1	R.L. 4.1	R.L. 5.1
(HAPTER 3	R.L. 2.1	R.L. 3.1 R.L 3.4	R.L. 4.1 R.L. 4.4	R.L. 5.1 R.L. 5.4
(HAPTER 4	R.L. 2.1 R.L. 2.3	R.L. 3.1 R.L. 3.3 R.L. 3.5	R.L. 4.1	R.L. 5.1 R.L. 5.2
(HAPTER 5	R.L. 2.1 R.L. 2.3	[.L. 3.1].L. 3.3	R.L. 4.1 R.L. 4.3	R.L. 5.1 R.L. 5.3
(HAPTER 6	R.L. 2.1 R.L. 2.2 R.L. 2.3	R.L. 3.1 R.L. 3.2 R.L. 3.3 R.L. 3.6	R.L. 4.1 R.L. 4.2 R.L. 4.3	R.L. 5.1 R.L. 5.2
(HAPTER 7	R.L. 2.1	R.L. 3.1 R.L. 3.6	P L. 4.1	R.L. 5.1



RAMONA and HER MOTHER QUESTIONING (HART

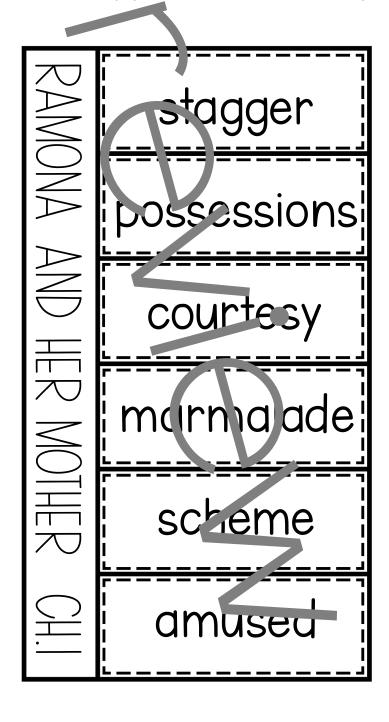
Name: _		

Good readers ask querions as the read. These questions focus us as we read, so that we are reading to ind answer. Write down any questions you have while reading each chapter. Later, write down any answers you find!

	QUESTICM	AMSWER
(HAPTER 1		
(HAPTER 2		
(HAPTER 3		
(HAPTER 4		
(HAPTER 5		
(HAPTER 6		
(HAPTER 7		

Name:

<u>Directions</u>: Cut out and glue into your interactive notebook. Lift the flaps and write the dictionary definition of each vocabulary word. Be sure you are finding the definition that matches the way the word is used in the text. Understanding the meaning of these words will merp you to understand the story better!





Name: _____

<u>Directions</u>: Match each word to its definition. Write the letter of the correct match!

WORD

DEFINITION

stagger

a. politeness

possessions

b. clear fruit jelly

courtesy

to move unsteadily

marmalade

d. to please the sense of humor

scheme

e. ownership

amused

i. siy plan

(HAPTER 1

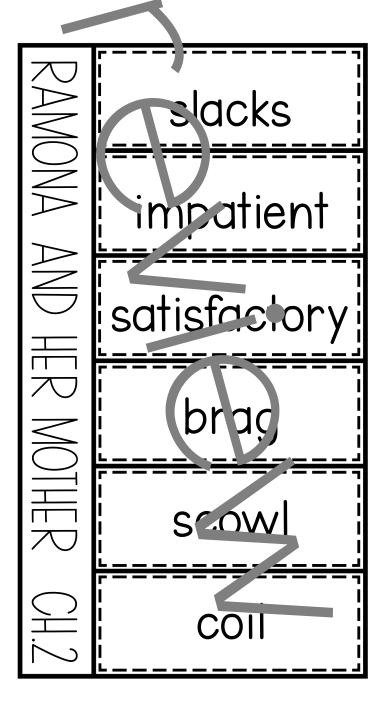
No	ame:
	ections: Answer each question in complete sentences. Look back in the story to evide evidence for your thinking
1.	What are 3 things Beatna and her mother were doing in the kitchen?
2.	Who is coming over to the Quim by's I buse?
	a) The Q. imby'. nei Jhbors
	b) Ramona's teache.
	c) Mrs. Kemp Willa Jean's grandmother
3.	Mrs. Quimby tells Ramona to be nice to Willa an and "keep her out of everyone's hair." Explain the meaning or out of everyone's hair."
4.	Circle the word that you think best describes Villa Jean.
	annoying cute sneaky
Sup	oport your choice with at least 2 details from the story.

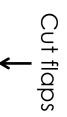
(HAPTER 1

Name:
Directions: Answer each question in complete sentences. Look back in the story to provide evidence for your thinking
5. What present does Ramona give Willa Jean?
a) a big stuffed bear
b) a box of Klee ex
c) crayons and drawing paper
6. What is the meaning of the worl cha ge as it is used in the following paragraph?
Willa Jean took one bite of scramble of eggs and then went to work, patting the rest flat with the back of her spoon. Rame ha watched her charge give her egg a final pat with the back of her spoon pick up her bear, and trot off to the living room.
a) To accuse, formally
b) The price demand a ror a service
c) A person or thing then to another person to look after
7. When Ramona is seated in the kitchen with W la Jean, Ramona is unhappy. How would you feel if you were Romana Give reasons for your answer.
8. How is Ramona feeling at the end of the enapth? Give 2 details from the story to support your answer.

Name:

<u>Directions</u>: Cut out and glue into your interactive notebook. Lift the flaps and write the dictionary definition of each vocabulary word. Be sure you are finding the definition that matches the way the word is used in the text. Understanding the meaning of these words will map you to understand the story better!





Name:	

<u>Directions</u>: Match each word to its Jefinition. Write the letter of the correct match!

WORD

DEFINITION

slacks

a. fulfilling expectations

impatient

7

b. pants

satisfactory

c. frown

brag

d. complaining about hardships; not patient

scowl ___

c. wind into loops

coil ___

f. boast; show-off

(HAPTER 2


Name:
Directions: Answer each question in complete sentences. Look back in the story to provide evidence for your thinking
1. What are Mrs. Quimby's plans for Saturday?
.) stay he me and sew
b) Grocery shopping
c) By ew shoes
2. Ramona says she wishes "every sature ay could be like this." Describe Ramona's ideal Saturday.
3. Now, describe your ideal Saturday.
4. Support the following statement with at least 2 details from the story.
Ramona understands when it is to be disappointed.

(HAPTER 2

Name:
Directions: Answer each question in complete sentences. Look back in the story to provide evidence for your thinking
5. What does Ramona do 10 1eel better after Ella Funt's slacks don't fit?
a) Sat on the ec ge of the hard tub
b) Squeezed all the toothpaste out of the tube
c) Calmly to to her mom about her feelings
6. Explain Ramona's reasoning for lever squeezing the toothpaste out of the tube again.
7. Below, draw your favorite scene from the chapter, just as you visualized it!

Name:

<u>Directions</u>: Cut out and glue into your interactive notebook. Lift the flaps and write the dictionary definition of each vocabulary word. Be sure you are finding the definition that matches the way the word is used in the text. Understanding the meaning of these words will map you to understand the story better!





<u>Directions</u>: Match each word to its ynonym. Synonyms are words that have similar meanings. Write the let er of the correct match!

WORD

SYNONYM

dread

a. tread; clomp

plod

b. fix; repair

smug

c. dismal; gloomy

dowel

d fear

grim

c. proud

mend

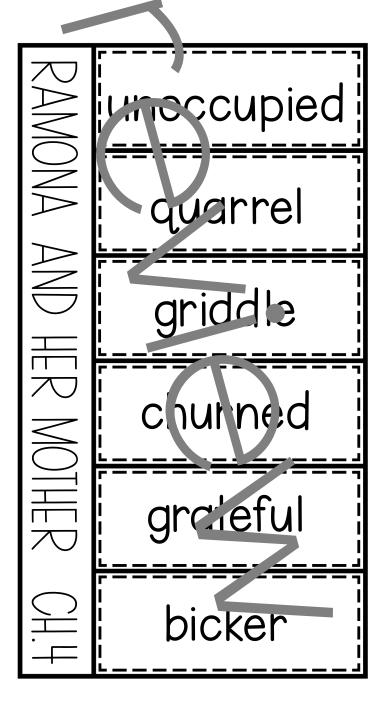
. Wood

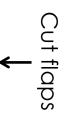
CHAPTER 3

No	ime:
	ections: Answer each question in complete sentences. Look back in the story to vide evidence for your thinking.
1.	What does Ramona's teaches in ean when she says there is no such word as can't?
2.	At the beginning of the chapter, Ramona says, "Everyone picks on me." Give 2 details from the story to support Polinona's statement.
3.	Explain why Ramona and Howie will be safe" from Willa Jean in the basement.
4.	At the end of the chapter, the reader couls, draw the conclusion that the Quimby's had a bad day. Support this conclusion with at least 3 details from the story.

Name:

<u>Directions</u>: Cut out and glue into your interactive notebook. Lift the flaps and write the dictionary definition of each vocabulary word. Be sure you are finding the definition that matches the way the word is used in the text. Understanding the meaning of these words will map you to understand the story better!





Name:

<u>Directions</u>: Match each word to its definition. Write the letter of the correct match!

WORD

DEFINITION

unoccupied ___

a. argument;dispute

quarrel

b. stir or shake

griddle

c. thankful

churned

d. rot busy

grateful

c. argue; disagree

bicker

 fiul surface used for cooking food

(HAPTER 4

Name:			
Directions: Answer each question in complete sentences. Look back in the story to provide evidence for your thinking			
1. What is wrong in the beginning of chapter 4?			
a) Mr. and Mrs. Quimby were late to pick up Ramona.			
b) No one plugged in the Crock-Pot.			
c) Dinner doesn't it iste good.			
2. Complete the following Couse and Friect Chart about chapter 4.			
(AUSE EFFE(T			
There is no warm dinner waiting.			
Mr. Quimby slashes the pancakes!			
Mr. Quimby slashes the pancakes! The girls don't sleep well.			
The girls don't sleep well. 3. There is a big difference between Mr. and Ms. Quimby's attitudes at the beginning and middle of the chapter, as compared to their attitudes at the			

RAMONA and HER MOTHER BOOK RECOMMENDATION

Name: _____

TITLE

AUTHOR:

GEMRE:

Rate His Look! ((OLOR THE STARS)


MY REASONS:

37

(HARA(TER STUDY

Name: _____

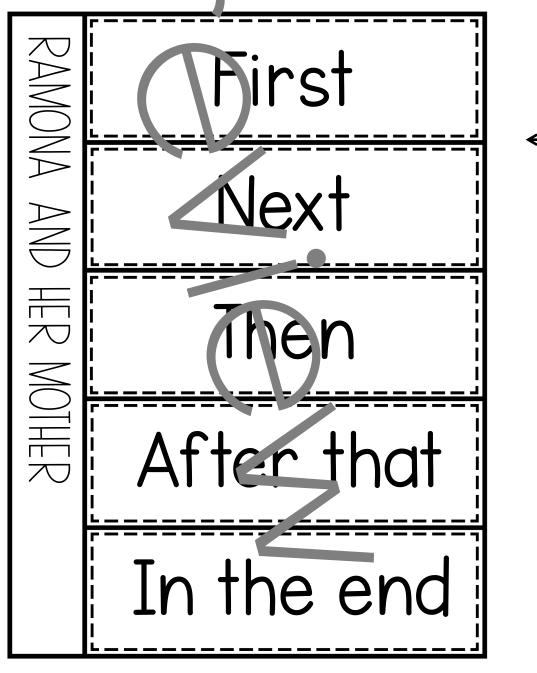
<u>Directions</u>: Cut out and glue into your interactive notebook. Think about 2 important characters in the story. Draw each character on the outside of the flaps. *Inside the flaps*, write one adjective to describe each character. Then give text evidence to support this adjective. (Ex. Peter is patient. He is patient when ...)



RAMONA and HER MOTHER (HAPTER SUMMARY

Name:

Directions: Cut out and glue into your interactive notebook. Lift the flaps, and write a chapter summary. In clude the most important events from the beginning, middle, and end of the chapte. Be sure to write the most important characters' names and include information about the sering!



READING REPOSISES ANSWER KEY

Chapter 1

- 1. Opening and closing the refrigerator and oven doors; bumping into one another; forgoing where the claid the pot holders; finding the pot holders; losing the neasuring; poons
- 2. A
- 3. It means "keep her from "onering everyone."
- 4. Answers will vary.
- 5. E
- 6. C
- 7. Answers will vary.
- 8. Possible answers include: upset sad, disappointed, mad, angry; She has been compared to Willa Jan Will. Jean was called "Ramona all over again"; She had to sit in the kitchen vith Willa Jean; Nobody ever calls her "her mother's girl"

Chapter 2

- 1. A
- 2. Possible answers include: No exands to run; Ramona and her mother sewing together and talking; sum and stopping by and saying "Ramona is her mother's daughter"
- 3. Answers will vary.
- 4. Possible answers include: She has to an to bed by 8:30; Never gets to see the end of the 8:00 movie; Never four danicycle license plate with her name on it; She only found 2 eggs at the Earter Egg Hunt; Ella Funt's slacks didn't fit
- 5. B
- 6. She had done it once. She didn't need to do it again.

Chapter 3

- 1. She doesn't want the students to sa, "the can't do something; She wants them to try
- 2. Mrs. Quimby says not to run in the hall with her socks on; Mr. Quimby says not to leave a cake of dirt on the soak a Pagarus says not to wipe the dirt on the towel
- 3. Willa Jean is scared of the furnace.

READING REPOSISES ANSWER KEY

4. Ramona splashes bluing all over herself and Howie; they have to stand in their underwear while Mrs. Kern, cleans up; Ramona has to wear Howie's clothes; Ramon is parents are late; the Kemps ate dinner in front of Ramona and only offered her peanut butter crackers; Mr. Quimby had to remember the price changes; Mrs. Quimby' bus was late; Mrs. Quimby's car wasn't ready at the mechanic and the had to wait

Chapter 4

2. (AUSE	EFFE(T
No one plugged in the C ock-l ot.	There is no warm dinner waiting.
Mr. Quimby slashes the pancakes!	The pancake batter oozes out!
Mr. and Mrs. Quimby argu	The girls don't sleep well.

In the beginning and middle of the chapter, the Quimbys are arguing about many silly things. At the enc' of that ter, the Quimby are happy and they have made up. They agree I was just a bad day.

Chapter 5

BEEZUS	MRS. QUIMBY
Practically the only girl in her whole class who gets a home cut; tired of being "sensible Beezus"	We can't afford a cut in a beauty shop