## WONDERS UNIT 5 WEEK

supplements

# Grace for President



## **CONTENTS & EXPLANATION**

Summarize	Students write a summary of the story. They include the most important events from the beginning, middle, and end.	
Sequence of Events	Students number the story events in the correct order.	
INTERACTIVE NOTEBOOK PAGE Summarize	Students lift the flaps and write a summary of the story.  *Students cut out and glue the page into their interactive notebook.	
Point of View Chart	Students complete the chart, noting the character's points of views and the clues that helped to determine each character's point of view.	
Point of View	Students determine Grace's point of view about becoming president. They support the point of view with 3 details from the text.	
Supporting the Point of View	Students support the provided point of view with 3 details from the text.	
INTERACTIVE NOTEBOOK PAGE Point of View	On the front, students draw example of Grace's and Thomas' posters. They lift the flaps and give each character's point of view about how to win the election.  *Students cut out and glue the page into their interactive notebook.	
Main Selection Text Questions	Students use evidence from the text to answer text- dependent comprehension questions about the story.	
Paired Selection Text Questions	Students use evidence from the text to answer text- dependent comprehension questions about the story.	

## **CONTENTS & EXPLANATION**

INTERACTIVE NOTEBOOK PAGE Author's Purpose	Students write about the author's purpose.  * Students cut out and glue this page into their interactive notebook.
Essential Question	Students journal write to answer the essential question.
Vocabulary: Word Wall Words	The 8 vocabulary words are available to be cut and hung for use on a Word Wall.
Vocabulary: Definition and Sentence Writing	Students use the glossary at the back of the book to look up the meanings of the words. Then, students write the vocabulary words into sentences that show they understand the meaning of the word.
INTERACTIVE NOTEBOOK PAGE Vocabulary Definitions	Students use the glossary at the back of the book to look up the meanings of the words.  * Students cut out and glue this page into their interactive notebook.
Vocabulary: Context Clues	Students use context clues to complete sentences with the vocabulary words.
Vocabulary: Suffixes	Students use their understanding of the suffixes ful and less to match each words to its meaning.

## **CONTENTS & EXPLANATION**

Spelling Lists	Spelling lists are provided (3 to a page) to be used with the spelling pages.  IMPORTANT Like in the curriculum. the spelling lists and pages are differentiated by Approaching, On Level, and Beyond. Each list can be identified by the shape in the upper right corner:  Approaching  On Level
	Beyond
Spelling Words Writing 3x Each	Students write their spelling words 3 times each.
Spelling Sort	Students sort words based on their spelling. Each list has a sort.
Spelling Triangles	Students write their spelling words, building with one letter at time, so that words that shaped as a triangle.
INTERACTIVE NOTEBOOK PAGE Spelling Sort	Students lift the flaps and write the words according to their spelling.  *Students cut out and glue the page into their interactive notebook.
High Frequency Word Wall Words	The 10 high frequency words are available to be cut and hung for use on a Word Wall.
Answer Keys	Answers keys for all applicable sheets are at the end of the unit.

Name:	Grace for Presider
Summariz	e
	symmary of the story. Include the important characters, e most important story events. Transition words have you.
CHALLENGE: Und	erline any vocabulary words you use in your summary!
First,	
Next,	
Then,	
After that,	

In the end,

## Sequence of Events

<u>Directions</u>: Number he story e rents into the correct order.

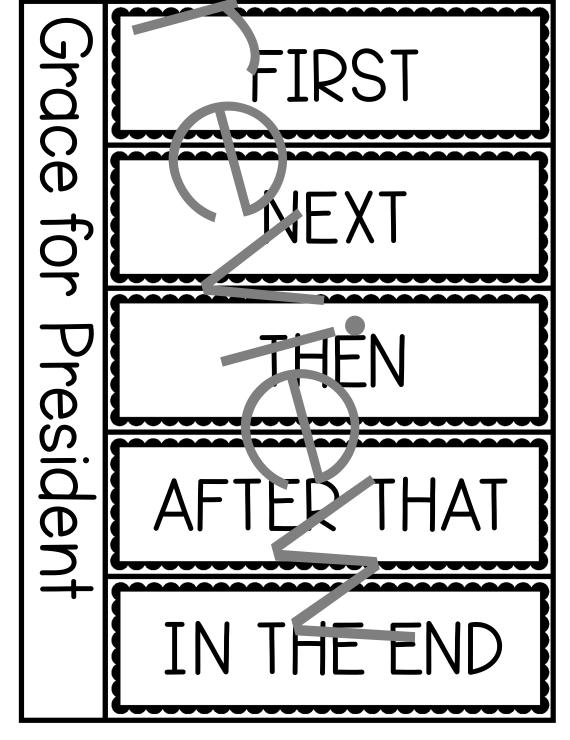
#	SEQUENCE OF EVENTS
	Thomas Cobb is going to run against her. He is the spelling bee winner and captain of the soccer team. This doesn't seem so easy, anythere.
	The electoral votes are tied with only Wyoming left to vote. The votes go to Grace Campbell!
	Grace works hard. She gives speeches, joins the safety squad, and volunteers in the cafeteria. Thomas calculates the votes and finds the boys have more electoral votes. He isn't worried.
	Sam tells Grace that he thinks si e's the best <i>person</i> for the job. Grace still wants to be president when she grows up!
	Grace learns there has never been a woman president. She decides she'd like to become president! Becoming president is going to be easy!
	The winner must win with 270 electoral votes. Grace and Thomas begin their campaigns!

Name:

# Glue down the rectangular strip only

## Summarize

<u>Directions</u>: Cut and glue in a your interactive notebook. Lift the flaps, and write the **most i nportant events in the story**.





## Point of View

<u>Directions</u>: Complete the point of view chart, comparing Grace's and Thomas' different points of view about becoming class president.

CHARACTER	CLUE	POINT OF VIEW
Grace	Nobody Ise in class raises their hand to Lypresident.	Grace thinks that becoming president will be easy!
Grace	Thom is Cobb is the school spelling bee champion, winner of the science fair, and captain of the soccer	
Thomas	He calculated that the boys had more electoral vot is than the girls	
Thomas		Thomas thinks the state of Wyoming will vote for him!
Grace	Grace felt o'JK.	

## **Point of View**

Directions: Support Grace's point of view 3 details from the story.

Detail

Detail

Detail

Point of View

Being class president is important, and I am willing to work hard.

## **Point of View**

<u>Directions</u>: Cut can and glue into your interactive notebook. On the front, draw posters Grace and Thomas may have used during their campaign. Lift the flaps and write the different points of view each character had about trying to win.

Grace Campbell race Glue down this rectangular strip only Cut flap residei Thornas Cobb

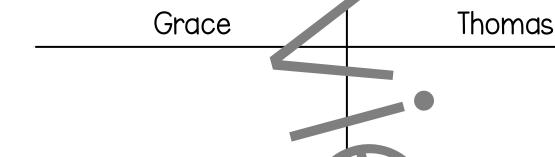
Grace for President

## **Text Questions**

<u>Directions</u>: Ar wer each questicn in complete sentences. You will need to look back in the story to find your answer and to provide text evidence.

1. Explain how Grace's point of view about becoming president changes throughout the story.

2. Make a list of Grace's and Thomas' campaign promises.



3. Why isn't Thomas worried about winning?

4. Who do you think works harder to become president? Why?

Grace for President

## **Author's Purpose**

<u>Directions</u>: Cut and glue in a your interactive notebook. Lift the flaps and write about the author's purpos **a**.

Glue down this rec angular strip only



Look back in the story. Why does Sam vote for Grace? Why is this important? What do you
Think was the
author's purpose
for writing this
story?

## champion

determined

issies

prorises

Name:

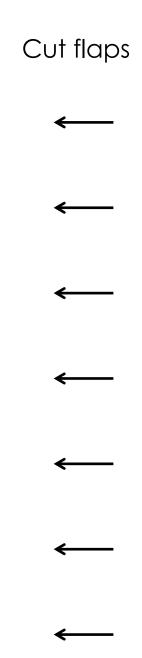
## Vocabulary

Directions: Cut and alue in a your interactive notebook. Lift the flaps, then write the definition of each vocabulary word.

hampion

res

Frace for President actermined Glue down the rectangular strip only ssues promises responsibility Vocabulary rights volunteered



Grace for President

## Vocabulary: Context Clues

<u>Directions</u>: Use complete each sentence using the vocabulary words.

champion delumined issues promises responsibility rights volunteered votes

- Grace listened to the \_\_\_\_\_ that her classmates cared about.
- 2. Johnny practices pial o everydey. He is \_\_\_\_\_\_ to become a musician when he grows up.
- 3. The \_\_\_\_\_ of the spelling bee is Ella Edwards!
- 4. Darla \_\_\_\_\_\_ in the school banchroom. She picked up garbage and wiped down the tables.
- 5. A person must win 270 electoral \_\_\_\_\_ in order to win the presidency.
- 6. "Walking the dog is a big \_\_\_\_\_\_," Mother stated.
- 7. In the story, Thomas Cobb \_\_\_\_\_\_ to offer free tutoring and free soccer lessons.
- 8. A good citizen respects the \_\_\_\_\_ of others.

Grace for President

## Vocabulary: Definitions

Directions: Write the letter of the correct match.

## VOCABULARY WORD

champion

determined

issues

promises

responsibility

rights

volunteered

votes

## **DEFINITION**

a. topics that are talked about

b. choices made in an election

c. statements by people that they say will happen

d. winner

e claims that cannot be taken away

offered to do something

decided

h. a duty

Grace for President

## Vocabulary: Suffixes

<u>Directions</u>: Lock at the meaning of each suffix. Match each word to its meaning.

WORD	MEANING
careless	a) without effort
painless	b) full of color
helpful	c) full of beauty
beautiful	d without fear
effortless	(a) full of pain
colorful	f) without care
careful	g) full of help
priceless	full of care
fearless	i) without price
painful	j) without pain

## **Spelling List**

Unit 5, Week sound mound cloud shout pound clown brown crown howl growl BONUS WORDS chair where been myself pushed


Ur it 5, Week 1 sound mound cloud shout pound clown brown crown now gro vl IS WORDS chair Word been myself pushed

Unit 5, Week 1 sound mound cloud shout pound clown brown crown howl growl BONUS WORDS chair where been myself pushed

Grace for President

## **Spelling Sort**

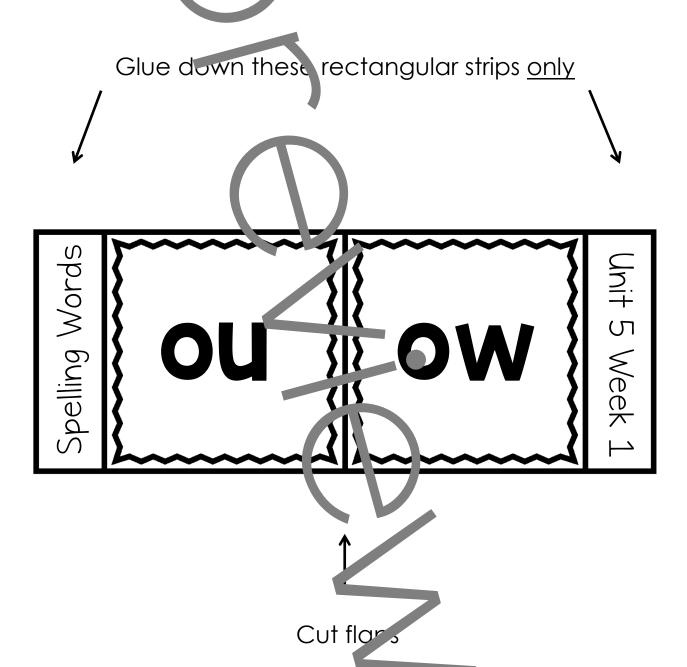
Directions: Write the spelling words into the correct sort.




sound brown crown mound cloud shout howl pound growl clown

## Spelling Sort

<u>Directions</u>: Cut out and glue in a your interactive notebook. Lift the flaps and write your spelling words according to their vowel sound.



Grace for President



bæn

body

build